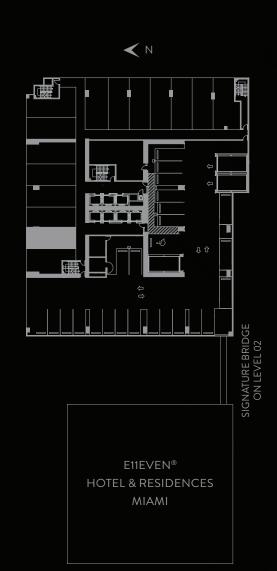
SPEAKEASY COLLECTION

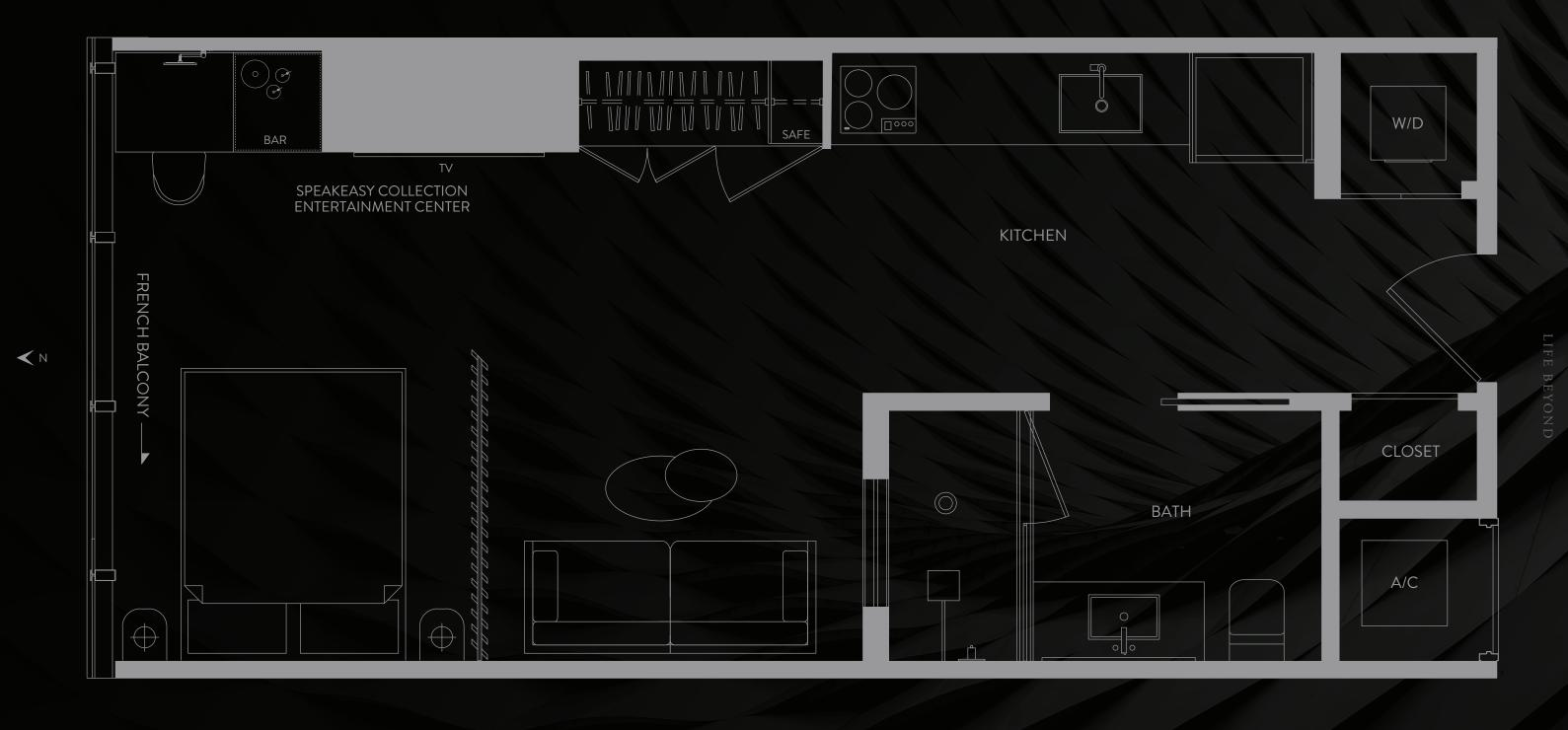
RESIDENCE

STUDO | 1 BATH

LEVEL 7

LIVING AREA: 493 S.F. | 45.80 M2



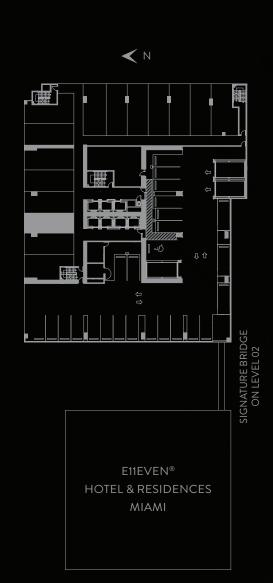


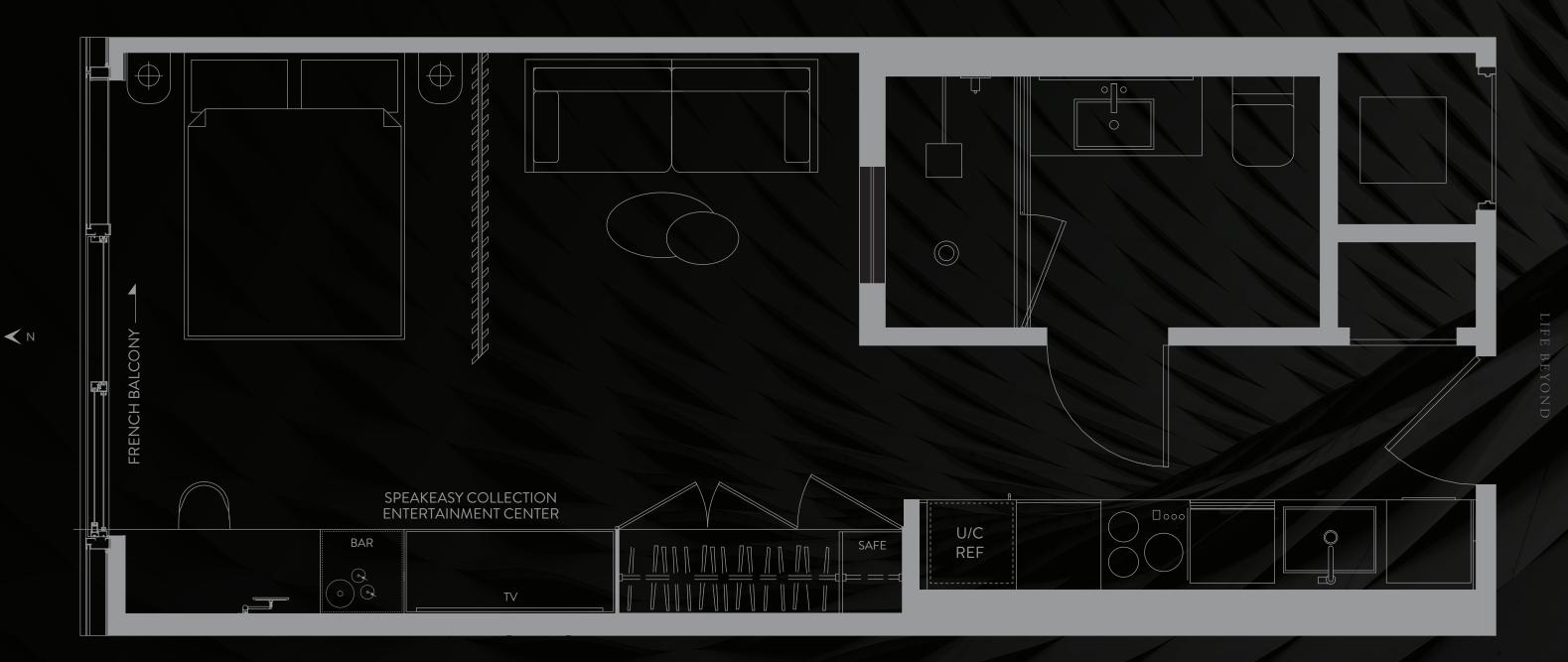
THESE DRAWINGS ARE CONCEPTUAL ONLY AND ARE FOR THE CONVENIENCE OF REFERENCE. THEY SHOULD NOT BE RELIED UPON AS REPRESENTATIONS, EXPRESS OR IMPLIED, OF THE FINAL DETAIL OF THE RESIDENCES. UNITS SHOWN ARE EXAMPLES OF UNITTYPES AND MAY NOT DEPICT ACTUAL UNITS. STATED SQUARE FOOTAGES ARE RANGES FOR A PARTICULAR UNITTYPE AND ARE MEASURED TO THE EXTERIOR BOUNDARIES OF THE RESIDENCES. UNITS SHOWN ARE EXAMPLES OF UNITTYPES AND MAY NOT DEPICT ACTUAL UNITS. STATED SQUARE FOOTAGES ARE RANGES FOR A PARTICULAR UNITTYPE AND ARE MEASURED TO THE EXTERIOR BOUNDARIES OF THE FINAL DETAIL OF THE RESIDENCES. UNITS SHOWN ARE EXAMPLES OF UNITTYPES AND MAY NOT DEPICT ACTUAL UNITS. STATED SQUARE FOOTAGES ARE RANGES FOR A PARTICULAR UNITTYPE AND ARE MEASURED TO THE EXTERIOR BOUNDARIES OF UNITTYPES AND MAY UNIT OF THE FINAL DETAIL OF THE FORTH IN THE DECLARATION AND OF THE FUNIT'S STATED SQUARE FOOTAGES ARE RANGES FOR A PARTICULAR UNITTYPE AND ARE DETAIL OF THE FORTH IN THE DECLARATION AND OFTEN THE PROSPECTUS IS STRUCTURED. THE OPEN THE FORTH IN THE DECLARATION AND OTHER MATTERS OF DETAIL ARE CONCEPTUAL ONLY AND ARE NOT NECESSARILY INCLUDED IN EACH UNIT. CONSULT YOUR PURCHASE AGREEMENT AND ANY ADDENDA THERETO FOR THE FINAL DETAIL OF THE RESIDENCES. UNIT YPE AND MAY UNIT OF THE FORTH IN THE DECLARATION AND OTHER MATTERS OF DETAIL OF THE FORTH IN THE DECLARATION AND ANY ADDENDA THERETO FOR THE FINAL DECLARATION AND ANY ADDENDA THERETO FOR THE FINAL DECLARATION AND ANY ADDENDA THE RESIDENCE. UNIT TYPE AND MAY VARY WITH ACTUAL CONSTRUCTION. ADDITION AND ANY ADDENDA THERETO AND THE PROSPECTUS IS SERVED TO THE FORTH ON THE PROSPECTUS IN THE PROSPECTUS IN THE PROSPECTUS IS SERVED TO THE FINAL DECLARATION AND ANY ADDENDA THERETO FOR THE FINAL DECLARATION AND ANY ADDENDA THE RESIDENCE. UNIT TYPE AND MAY VARY WITH ACTUAL CONSTRUCT

STUDO | 1 BATH

LEVEL 7

LIVING AREA: 460 S.F. | 42.74 M2



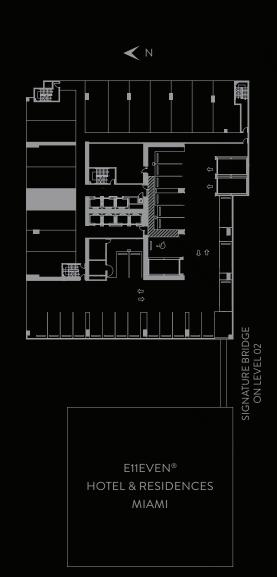


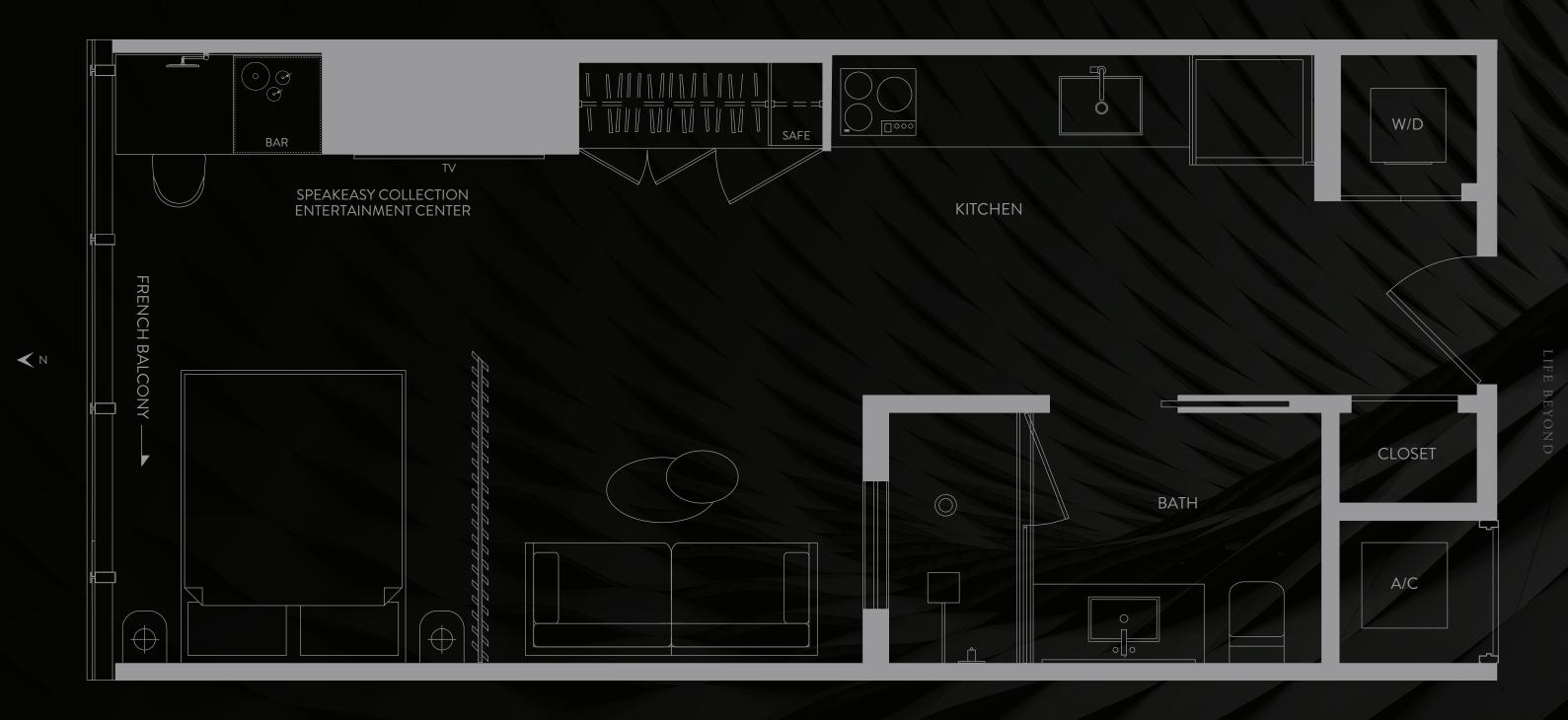
THESE DRAWINGS ARE CONCEPTUAL ONLY AND ARE FOR THE CONVENIENCE OF REFERENCE. THEY SHOULD NOT BE RELIED UPON AS REPRESENTATIONS, EXPRESS OR IMPLIED, OF THE FINAL DETAIL ONLY AND ARE FOR PARTICULAR UNITTYPE AND ARE MEASURED TO THE EXTERIOR BOUNDARIES OF THE EXTERIOR BOUNDARIES OF THE EXTERIOR WALLS AND THE CENTERLINE OF INTERIOR DEMISING WALLS ARE LARGER THAN THE AREA THAT WOULD BE DETERMINED BY USING THE DESCRIPTION AND DEFINITION OF THE "UNIT" SET FORTH IN THE DECLARATION AND/OR THE PROSPECTUS (WHICH GENERALLY ONLY INCLUDES THE INTERIOR AIRSPACE BETWEEN THE PERIMETER WALLS AND EXCLUDES INTERIOR STRUCTURAL COMPONENTS). THE AREA OF THE UNIT AS DEFINED IN THE DECLARATION AND/OR THE PROSPECTUS IS LESS THAN THE SQUARE FOOTAGE REFLECTED HERE. DEPICTIONS OF APPLIANCES, PLUMBING FIXTURES, SOFFITS, FLOOR COVERINGS AND OTHER MATTERS OF DETAIL ARE CONCEPTUAL ONLY AND ARE NOT NECESSARILY INCLUDED IN EACH UNIT. CONSULT YOUR PURCHASE AGREEMENT AND ANY ADDENDA THERETO FOR THE ITEMS INCLUDED WITH THE UNIT. DIMENSIONS AND SQUARE FOOTAGE ARE APPROXIMATE, WILL VARY WITH SPECIFIC UNIT TYPE AND MAY VARY WITH ACTUAL CONSTRUCTION. ADDITIONALLY, MEASUREMENTS OF ROOMS SET FORTH ON ANY FLOOR PLAN ARE NOMINAL AND GENERALLY TAKEN AT THE GREATEST POINTS OF EACH GIVEN ROOM (AS IF THE ROOM WERE A PERFECT RECTANGLE), WITHOUT REGARD FOR ANY CUTOUTS. UNIT ORIENTATION AND WINDOWS (INCLUDING NUMBER, SIZE, ORIENTATION AND AWNINGS), BALCONY/LANAIS (INCLUDING CONFIGURATION, SIZE AND RAILING/BALUSTRADE), STRUCTURE AND MECHANICAL CHASES MAY VARY. THE DEVELOPER EXPRESSLY RESERVES THE RIGHT TO MAKE MODIFICATIONS, REVISIONS AND CHANGES IT DEEMS DESIRABLE IN ITS SOLE AND ABSOLUTE DISCRETION AND WITHOUT NOTICE. THE FOREGOING MATTERS ARE FURTHER ADDRESSED IN THE PURCHASE AGREEMENT AND ANY ADDRESSED IN THE CONDOMINIUM DOCUMENTS.

STUDO | 1 BATH

LEVEL 7

LIVING AREA: 493 S.F. | 45.80 M2



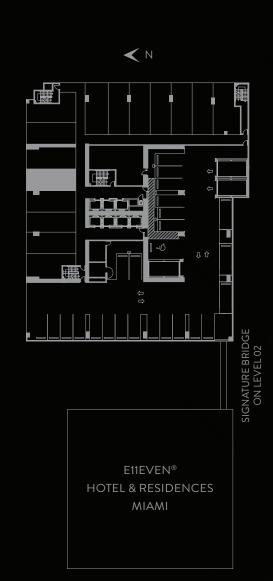


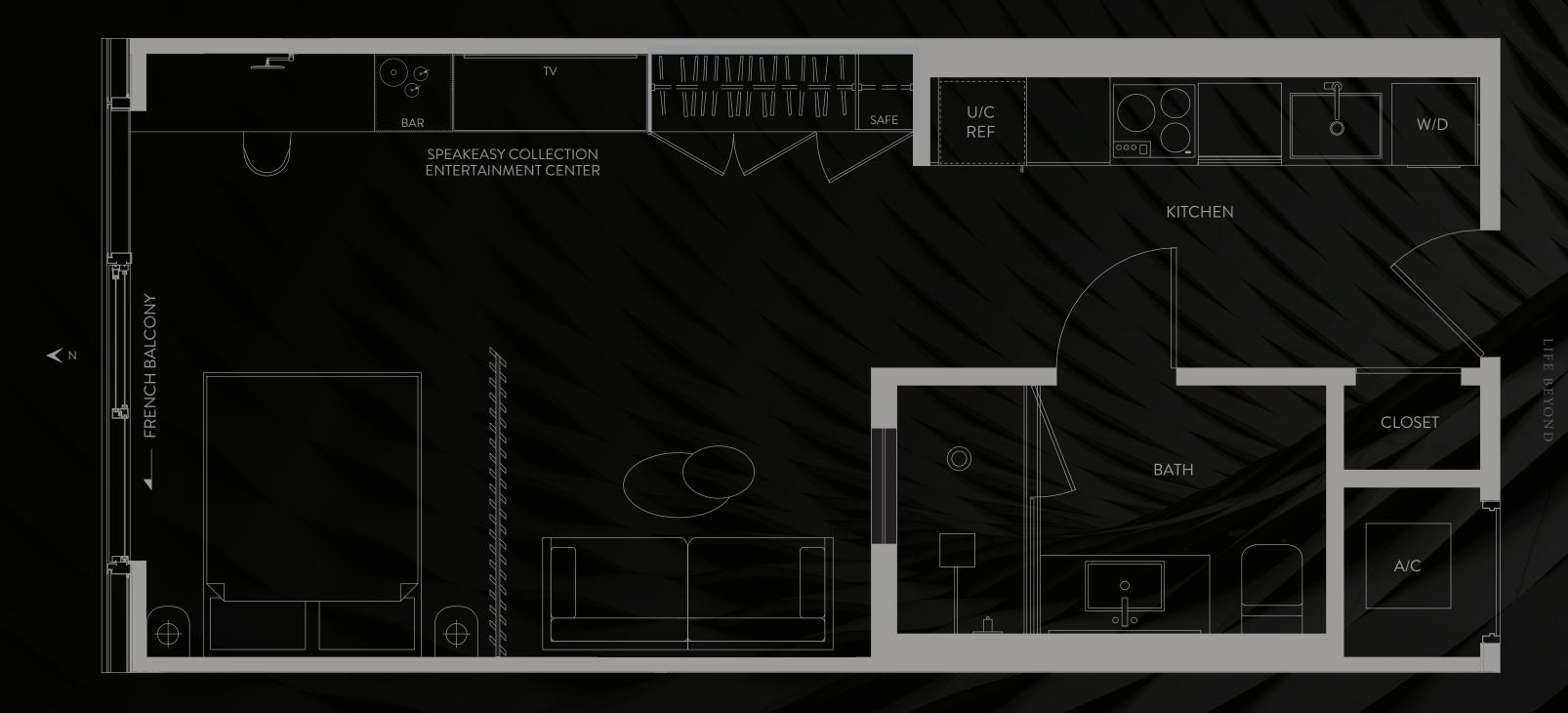
THESE DRAWINGS ARE CONCEPTUAL ONLY AND ARE FOR THE CONVENIENCE OF REFERENCE. THEY SHOULD NOT BE RELIED UPON AS REPRESENTATIONS, EXPRESS OR IMPLIED, OF THE FINAL DETAIL OF THE RESIDENCES. UNITS SHOWN ARE EXAMPLES OF UNITTYPES AND MAY NOT DEPICT ACTUAL UNITS. STATED SQUARE FOOTAGES ARE RANGES FOR A PARTICULAR UNITTYPE AND ARE MEASURED TO THE EXTERIOR BOUNDARIES OF THE FINAL DETAIL OF THE FINAL DETAIL OF THE FINAL DETAIL OF THE RESIDENCES. UNITS SHOWN ARE EXAMPLES OF UNITTYPES AND MAY NOT DEPICT ACTUAL UNITS. STATED SQUARE FOOTAGES ARE RANGES FOR A PARTICULAR UNITTYPE AND ARE MEASURED TO THE EXTERIOR BOUNDARIES OF THE FINAL DETAIL ONLY INCLUDES THE INTERIOR SOURCE FOR A PARTICULAR UNITTYPE AND ARE MEASURED TO THE EXTERIOR BOUNDARIES OF UNITTYPES AND MAY USING THE DESCRIPTION AND DEFINITION OF THE FUNIT. SET FORTH IN THE DESCRIPTION AND DEFINITION OF THE FINAL DETAIL ONLY INCLUDED STREET THE FORTH IN THE DESCRIPTION AND DETAIL ONLY INCLUDES THE INTERIOR BOUNDARIES OF UNIT TYPE AND MAY USING THE PROSPECTUS (WHICH GENERALLY ONLY INCLUDES THE INTERIOR DETAIL ONLY INCLUDES THE INTERIOR BOUNDARIES OF UNIT. SET FORTH IN THE DESCRIPTION AND OTHER MATTERS OF DETAIL ARE CONCEPTUAL ONLY INCLUDED IN THE PROSPECTUS (WHICH GENERALLY ONLY INCLUDES THE INTERIOR DETAIL ONLY INCLUDED IN THE PROSPECTUS (WHICH GENERALLY ONLY INCLUDES THE INTERIOR DETAIL ONLY INCLUDED IN THE PROSPECTUS (WHICH GENERALLY ONLY INCLUDES THE INTERIOR DESCRIPTION AND ANY OF THE FINAL WOULD NOT THE PROSPECTUS (WHICH GENERALLY ONLY INCLUDES THE INTERIOR DESCRIPTION AND ANY OF THE FINAL WOULD NOT THE PROSPECTUS (WHICH GENERALLY ONLY INCLUDES THE INTERIOR DESCRIPTION AND AND THE PROSPECTUS (WHICH GENERALLY ONLY INCLUDES THE INTERIOR DESCRIPTION AND ANY OF THE FINAL WOULD NOT THE PROSPECTUS (WHICH GENERALLY ONLY INCLUDES THE INTERIOR ONLY INCLUDES THE FINAL WOULD NOT THE PROSPECTUS (WHICH GENERALLY ONLY INCLUDES THE RESIDENC

STUDO | 1 BATH

LEVEL 7

LIVING AREA: 493 S.F. | 45.80 M2



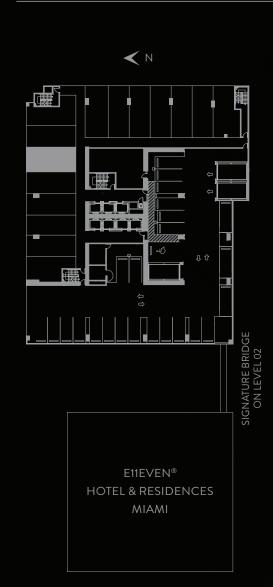


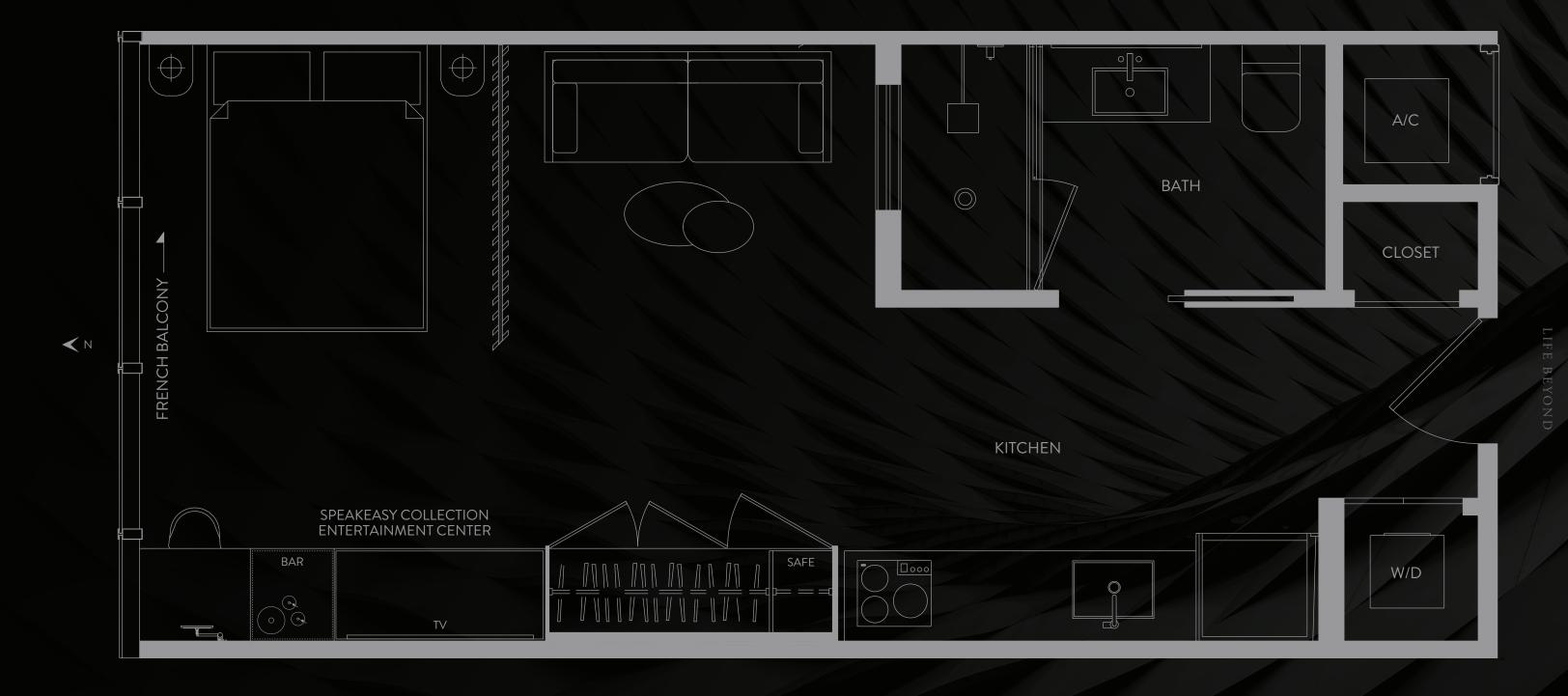
THESE DRAWINGS ARE CONCEPTUAL ONLY AND ARE FOR THE CONVENIENCE OF REFERENCE. THEY SHOULD NOT BE RELIED UPON AS REPRESENTATIONS, EXPRESS OR IMPLIED, OF THE FINAL DETAIL OF THE RESIDENCES. UNITS SHOWN ARE EXAMPLES OF UNITTYPES AND MAY NOT DEPICT ACTUAL UNITS. STATED SQUARE FOOTAGES ARE RANGES FOR A PARTICULAR UNITTYPE AND ARE MEASURED TO THE EXTERIOR BOUNDARIES OF THE FINAL DETAIL OF THE EXTERIOR BOUNDARIES OF THE EXTERIOR BOUNDARIES OF THE EXTERIOR WALLS AND THE CENTERLINE OF INTERIOR DEMISSING WALLS ARE LARGER THAN THE AREA THAT WOULD BE DETERMINED BY USING THE DESCRIPTION AND DEFINITION OF THE "UNIT" SET FORTH IN THE DECLARATION AND/OR THE PROSPECTUS IS LESS THAN THE SQUARE FOOTAGE REFLECTED HERE. DEPICTIONS OF APPLIANCES, PLUMBING FIXTURES, EQUIPMENT, COUNTERS, SOFFITS, FLOOR COVERINGS AND OTHER MATTERS OF DETAIL ARE CONCEPTUAL ONLY AND ARE NOT NECESSARILY INCLUDED IN EACH UNIT. CONSULT YOUR PURCHASE AGREEMENT AND ANY ADDENDA THERETO FOR THE ITEMS INCLUDED WITH THE UNIT. DIMENSIONS AND SQUARE FOOTAGE ARE APPROXIMATE, WITH OPERATE AGREEMENT ON ANY VARY WITH ACTUAL CONSTRUCTION. ADDITIONALLY, MEASUREMENTS OF ROOMS SET FORTH ON ANY FLOOR PLAN ARE NOMINALAND GENERALLY TAKEN AT THE GREATEST POINTS OF EACH GIVEN ROOM (AS IF THE ROOM WERE A PERFECT RECTANGLE, WITHOUT REGARD FOR ANY CUTOUTS. UNIT ORIENTATION AND WINDOWS (INCLUDING NUMBER, SIZE, ORIENTATION AND AWNINGS), BALCONY/LANAIS (INCLUDING CONFIGURATION, SIZE AND RAILING/BALUSTRADE), STRUCTURE AND MECHANICAL CHASES MAY VARY. THE DEVELOPER EXPRESSLY RESERVES THE RIGHT TO MAKE MODIFICATIONS, REVISIONS AND CHANGES IT DEEMS DESIRABLE IN ITS SOLE AND ABSOLUTE DISCRETION AND WITHOUT NOTICE. THE FOREGOING MATTERS ARE FURTHER ADDRESSED IN THE PURCHASE AGREEMENT AND ANY ADDENDA THERETO AND THE CONDOMINIUM DOCUMENTS.

STUDO | 1 BATH

LEVEL 7

LIVING AREA: 532 S.F. | 45.42 M2



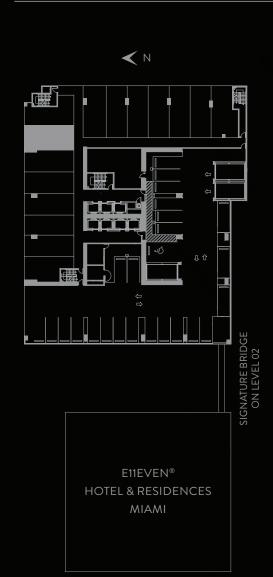


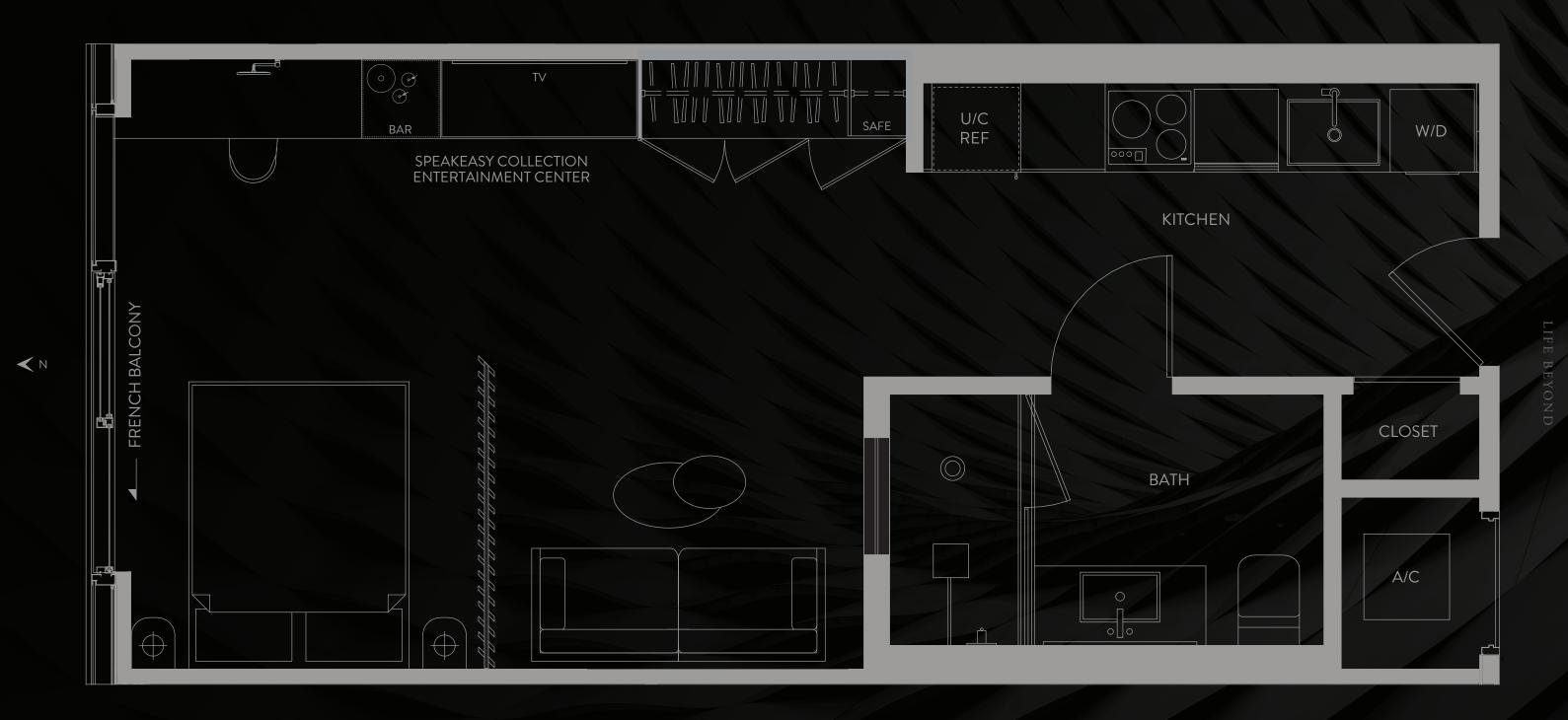
THESE DRAWINGS ARE CONCEPTUAL ONLY AND ARE FOR THE CONVENIENCE OF REFERENCE. THEY SHOULD NOT BE RELIED UPON AS REPRESENTATIONS, EXPRESS OR IMPLIED, OF THE FINAL DETAIL OF THE RESIDENCES. UNITS SHOWN ARE EXAMPLES OF UNITTYPES AND MAY NOT DEPICT ACTUAL UNITS. STATED SQUARE FOOTAGES ARE RANGES FOR A PARTICULAR UNITTYPE AND ARE MEASURED TO THE EXTERIOR BOUNDARIES OF THE FINAL DETAIL OF THE FINAL DETAIL OF THE FINAL DETAIL OF THE RESIDENCES. UNITS SHOWN ARE EXAMPLES OF UNITTYPES AND MAY NOT DEPICT ACTUAL UNITS. STATED SQUARE FOOTAGES ARE RANGES FOR A PARTICULAR UNITTYPE AND ARE MEASURED TO THE EXTERIOR BOUNDARIES OF THE FINAL DETAIL ONLY INCLUDES THE INTERIOR SOURCE FOR A PARTICULAR UNITTYPE AND ARE MEASURED TO THE EXTERIOR BOUNDARIES OF UNITTYPES AND MAY USING THE DESCRIPTION AND DEFINITION OF THE FUNIT. SET FORTH IN THE DESCRIPTION AND DEFINITION OF THE FINAL DETAIL ONLY INCLUDED STREET THE FORTH IN THE DESCRIPTION AND DETAIL ONLY INCLUDES THE INTERIOR BOUNDARIES OF UNIT TYPE AND MAY USING THE PROSPECTUS (WHICH GENERALLY ONLY INCLUDES THE INTERIOR DETAIL ONLY INCLUDES THE INTERIOR BOUNDARIES OF UNIT. SET FORTH IN THE DESCRIPTION AND OTHER MATTERS OF DETAIL ARE CONCEPTUAL ONLY INCLUDED IN THE PROSPECTUS (WHICH GENERALLY ONLY INCLUDES THE INTERIOR DETAIL ONLY INCLUDED IN THE PROSPECTUS (WHICH GENERALLY ONLY INCLUDES THE INTERIOR DETAIL ONLY INCLUDED IN THE PROSPECTUS (WHICH GENERALLY ONLY INCLUDES THE INTERIOR DESCRIPTION AND ANY OF THE FINAL WOULD NOT THE PROSPECTUS (WHICH GENERALLY ONLY INCLUDES THE INTERIOR DESCRIPTION AND ANY OF THE FINAL WOULD NOT THE PROSPECTUS (WHICH GENERALLY ONLY INCLUDES THE INTERIOR DESCRIPTION AND AND THE PROSPECTUS (WHICH GENERALLY ONLY INCLUDES THE INTERIOR DESCRIPTION AND ANY OF THE FINAL WOULD NOT THE PROSPECTUS (WHICH GENERALLY ONLY INCLUDES THE INTERIOR ONLY INCLUDES THE FINAL WOULD NOT THE PROSPECTUS (WHICH GENERALLY ONLY INCLUDES THE RESIDENC

STUDO | 1 BATH

LEVEL 7

LIVING AREA: 532 S.F. | 49.42 M2





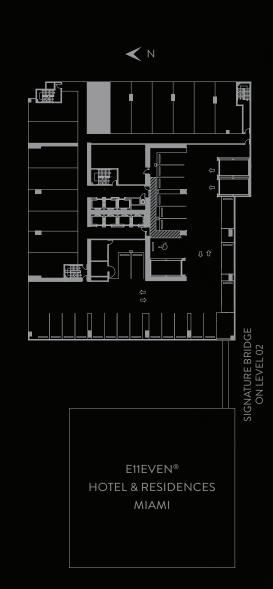
THESE DRAWINGS ARE CONCEPTUAL ONLY AND ARE FOR THE CONVENIENCE OF REFERENCE. THEY SHOULD NOT BE RELIED UPON AS REPRESENTATIONS, EXPRESS OR IMPLIED, OF THE FINAL DETAIL ONLY AND ARE FOR PARTICULAR UNITTYPE AND ARE MEASURED TO THE EXTERIOR BOUNDARIES OF THE EXTERIOR BOUNDARIES OF THE EXTERIOR WALLS AND THE CENTERLINE OF INTERIOR DEMISING WALLS ARE LARGER THAN THE AREA THAT WOULD BE DETERMINED BY USING THE DESCRIPTION AND DEFINITION OF THE "UNIT" SET FORTH IN THE DECLARATION AND/OR THE PROSPECTUS (WHICH GENERALLY ONLY INCLUDES THE INTERIOR AIRSPACE BETWEEN THE PERIMETER WALLS AND EXCLUDES INTERIOR STRUCTURAL COMPONENTS). THE AREA OF THE UNIT AS DEFINED IN THE DECLARATION AND/OR THE PROSPECTUS IS LESS THAN THE SQUARE FOOTAGE REFLECTED HERE. DEPICTIONS OF APPLIANCES, PLUMBING FIXTURES, SOFFITS, FLOOR COVERINGS AND OTHER MATTERS OF DETAIL ARE CONCEPTUAL ONLY AND ARE NOT NECESSARILY INCLUDED IN EACH UNIT. CONSULT YOUR PURCHASE AGREEMENT AND ANY ADDENDA THERETO FOR THE ITEMS INCLUDED WITH THE UNIT. DIMENSIONS AND SQUARE FOOTAGE ARE APPROXIMATE, WILL VARY WITH SPECIFIC UNIT TYPE AND MAY VARY WITH ACTUAL CONSTRUCTION. ADDITIONALLY, MEASUREMENTS OF ROOMS SET FORTH ON ANY FLOOR PLAN ARE NOMINAL AND GENERALLY TAKEN AT THE GREATEST POINTS OF EACH GIVEN ROOM (AS IF THE ROOM WERE A PERFECT RECTANGLE), WITHOUT REGARD FOR ANY CUTOUTS. UNIT ORIENTATION AND WINDOWS (INCLUDING NUMBER, SIZE, ORIENTATION AND AWNINGS), BALCONY/LANAIS (INCLUDING CONFIGURATION, SIZE AND RAILING/BALUSTRADE), STRUCTURE AND MECHANICAL CHASES MAY VARY. THE DEVELOPER EXPRESSLY RESERVES THE RIGHT TO MAKE MODIFICATIONS, REVISIONS AND CHANGES IT DEEMS DESIRABLE IN ITS SOLE AND ABSOLUTE DISCRETION AND WITHOUT NOTICE. THE FOREGOING MATTERS ARE FURTHER ADDRESSED IN THE PURCHASE AGREEMENT AND ANY ADDRESSED IN THE CONDOMINIUM DOCUMENTS.

SPEAKEASY COLLECTION

RESIDENCE

STUDO | 1 BATH LEVEL 7

LIVING AREA: 553 S.F. | 51.37 M2





THESE DRAWINGS ARE CONCEPTUAL ONLY AND ARE FOR THE CONVENIENCE OF REFERENCE. THEY SHOULD NOT BE RELIED UPON AS REPRESENTATIONS, EXPRESS OR IMPLIED, OF THE FINAL DETAIL OF THE FINAL DETAI NOTICE. THE FOREGOING MATTERS ARE FURTHER ADDRESSED IN THE PURCHASE AGREEMENT AND ANY ADDENDA THERETO AND THE CONDOMINIUM DOCUMENTS.

SPEAKEASY COLLECTION

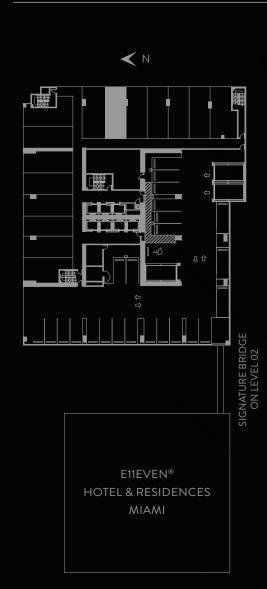
RESIDENCE

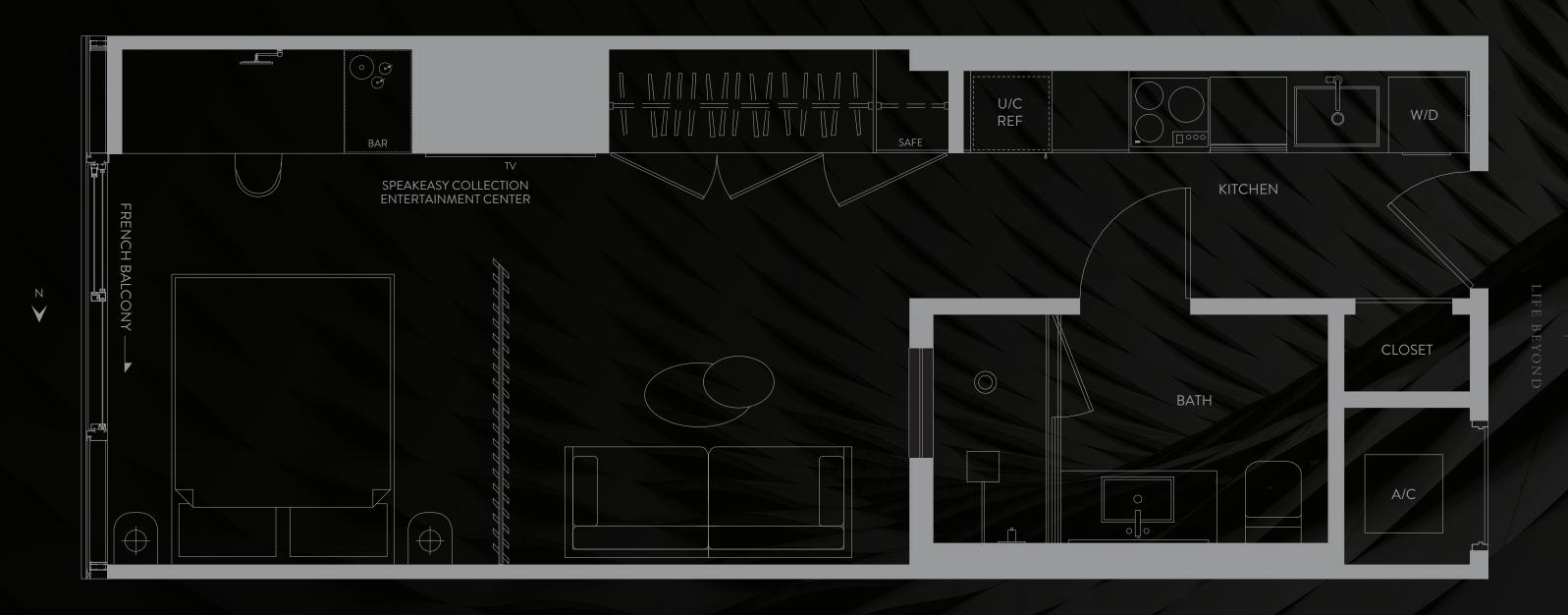
10

STUDO | 1 BATH

LEVEL 7

LIVING AREA: 501 S.F. | 46.54 M2





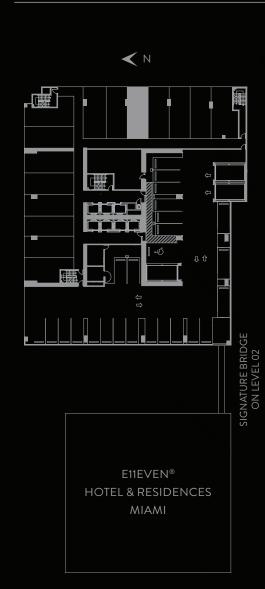
THESE DRAWINGS ARE CONCEPTUAL ONLY AND ARE FOR THE CONVENIENCE OF REFERENCE. THEY SHOULD NOT BE RELIED UPON AS REPRESENTATIONS, EXPRESS OR IMPLIED, OF THE FINAL DETAIL OF THE RESIDENCES. UNITS SHOWN ARE EXAMPLES OF UNITTYPES AND MAY NOT DEPICT ACTUAL UNITS. STATED SQUARE FOOTAGES ARE RANGES FOR A PARTICULAR UNITTYPE AND ARE MEASURED TO THE EXTERIOR BOUNDARIES OF THE RESIDENCES. UNITS SHOWN ARE EXAMPLES OF UNITTYPES AND MAY NOT DEPICT ACTUAL UNITS. STATED SQUARE FOOTAGES ARE RANGES FOR A PARTICULAR UNITTYPE AND ARE MEASURED TO THE EXTERIOR BOUNDARIES OF THE FINAL DETAIL OF THE RESIDENCES. UNITS SHOWN ARE EXAMPLES OF UNITTYPES AND MAY NOT DEPICT ACTUAL UNITS. STATED SQUARE FOOTAGES ARE RANGES FOR A PARTICULAR UNITTYPE AND ARE MEASURED TO THE EXTERIOR BOUNDARIES OF UNITTYPES AND MAY UNIT OF THE FINAL DETAIL OF THE FORTH IN THE DECLARATION AND OF THE FUNIT'S STATED SQUARE FOOTAGES ARE RANGES FOR A PARTICULAR UNITTYPE AND ARE DETAIL OF THE FORTH IN THE DECLARATION AND OFTEN THE PROSPECTUS IS STRUCTURED. THE OPEN THE FORTH IN THE DECLARATION AND OTHER MATTERS OF DETAIL ARE CONCEPTUAL ONLY AND ARE NOT NECESSARILY INCLUDED IN EACH UNIT. CONSULT YOUR PURCHASE AGREEMENT AND ANY ADDENDA THERETO FOR THE FINAL DETAIL OF THE RESIDENCES. UNIT YPE AND MAY UNIT OF THE FORTH IN THE DECLARATION AND OTHER MATTERS OF DETAIL OF THE FORTH IN THE DECLARATION AND ANY ADDENDA THERETO FOR THE FINAL DECLARATION AND ANY ADDENDA THERETO FOR THE FINAL DECLARATION AND ANY ADDENDA THE RESIDENCE. UNIT TYPE AND MAY VARY WITH ACTUAL CONSTRUCTION. ADDITION AND ANY ADDENDA THERETO AND THE PROSPECTUS IS SERVED TO THE FORTH ON THE PROSPECTUS IN THE PROSPECTUS IN THE PROSPECTUS IS SERVED TO THE FINAL DECLARATION AND ANY ADDENDA THERETO FOR THE FINAL DECLARATION AND ANY ADDENDA THE RESIDENCE. UNIT TYPE AND MAY VARY WITH ACTUAL CONSTRUCT

11

STUDO | 1 BATH

LEVEL 7

LIVING AREA: 501 S.F. | 46.54 M2



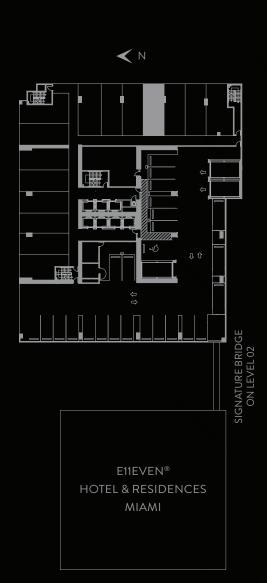


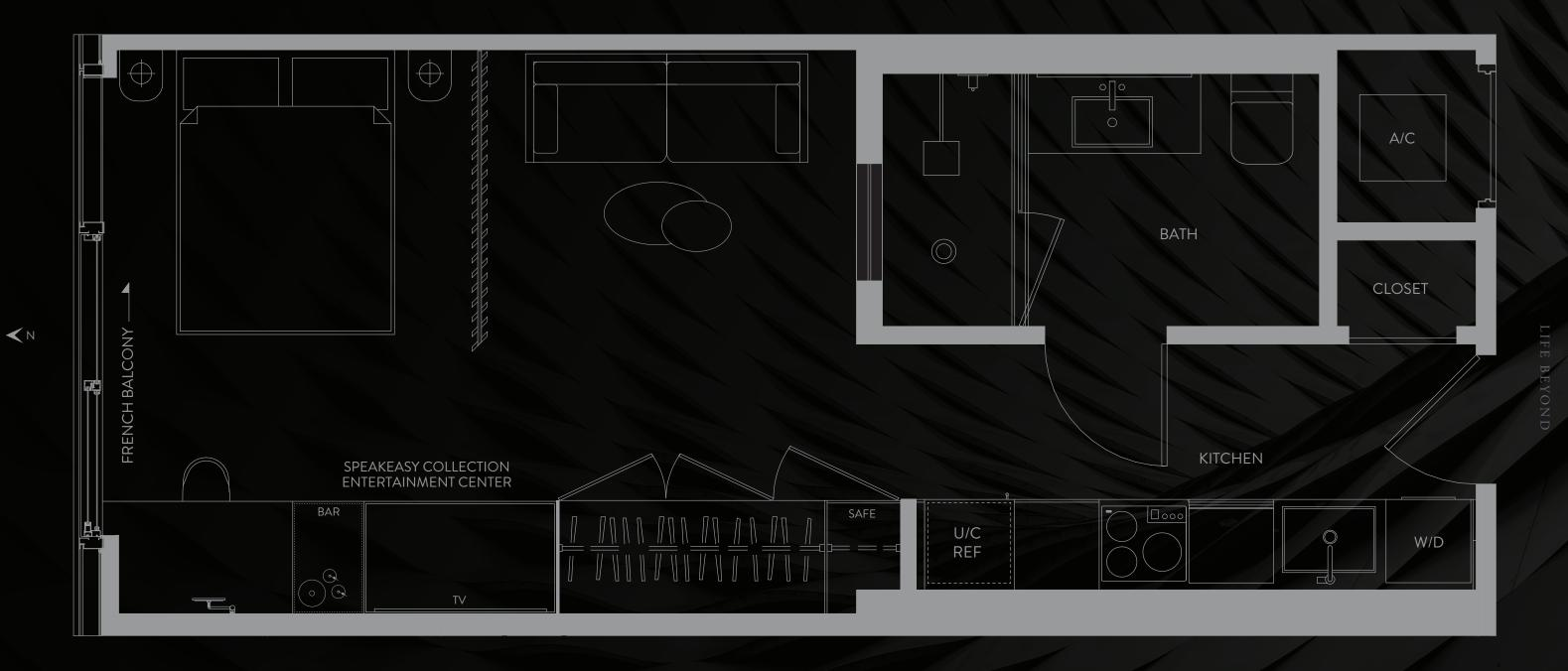
THESE DRAWINGS ARE CONCEPTUAL ONLY AND ARE FOR THE CONVENIENCE OF REFERENCE. THEY SHOULD NOT BE RELIED UPON AS REPRESENTATIONS, EXPRESS OR IMPLIED, OF THE FINAL DETAIL OF THE RESIDENCES. UNITS SHOWN ARE EXAMPLES OF UNITTYPES AND MAY NOT DEPICT ACTUAL UNITS. STATED SQUARE FOOTAGES ARE RANGES FOR A PARTICULAR UNITTYPE AND ARE MEASURED TO THE EXTERIOR BOUNDARIES OF THE FINAL DETAIL OF THE FINAL DETAIL OF THE FINAL DETAIL OF THE RESIDENCES. UNITS SHOWN ARE EXAMPLES OF UNITTYPES AND MAY NOT DEPICT ACTUAL UNITS. STATED SQUARE FOOTAGES ARE RANGES FOR A PARTICULAR UNITTYPE AND ARE MEASURED TO THE EXTERIOR BOUNDARIES OF THE FINAL DETAIL ONLY INCLUDES THE INTERIOR SOURCE FOR A PARTICULAR UNITTYPE AND ARE MEASURED TO THE EXTERIOR BOUNDARIES OF UNITTYPES AND MAY USING THE DESCRIPTION AND DEFINITION OF THE FUNIT. SET FORTH IN THE DESCRIPTION AND DEFINITION OF THE FINAL DETAIL ONLY INCLUDED STREET THE FORTH IN THE DESCRIPTION AND DETAIL ONLY INCLUDES THE INTERIOR BOUNDARIES OF UNIT TYPE AND MAY USING THE PROSPECTUS (WHICH GENERALLY ONLY INCLUDES THE INTERIOR DETAIL ONLY INCLUDES THE INTERIOR BOUNDARIES OF UNIT. SET FORTH IN THE DESCRIPTION AND OTHER MATTERS OF DETAIL ARE CONCEPTUAL ONLY INCLUDED IN THE PROSPECTUS (WHICH GENERALLY ONLY INCLUDES THE INTERIOR DETAIL ONLY INCLUDED IN THE PROSPECTUS (WHICH GENERALLY ONLY INCLUDES THE INTERIOR DETAIL ONLY INCLUDED IN THE PROSPECTUS (WHICH GENERALLY ONLY INCLUDES THE INTERIOR DESCRIPTION AND ANY OF THE FINAL WOULD NOT THE PROSPECTUS (WHICH GENERALLY ONLY INCLUDES THE INTERIOR DESCRIPTION AND ANY OF THE FINAL WOULD NOT THE PROSPECTUS (WHICH GENERALLY ONLY INCLUDES THE INTERIOR DESCRIPTION AND AND THE PROSPECTUS (WHICH GENERALLY ONLY INCLUDES THE INTERIOR DESCRIPTION AND ANY OF THE FINAL WOULD NOT THE PROSPECTUS (WHICH GENERALLY ONLY INCLUDES THE INTERIOR ONLY INCLUDES THE FINAL WOULD NOT THE PROSPECTUS (WHICH GENERALLY ONLY INCLUDES THE RESIDENC

STUDO | 1 BATH

LEVEL 7

LIVING AREA: 460 S.F. | 42.74 M2





THESE DRAWINGS ARE CONCEPTUAL ONLY AND ARE FOR THE CONVENIENCE OF REFERENCE. THEY SHOULD NOT BE RELIED UPON AS REPRESENTATIONS, EXPRESS OR IMPLIED, OF THE FINAL DETAIL OF THE RESIDENCES. UNITS SHOWN ARE EXAMPLES OF UNITTYPES AND MAY NOT DEPICT ACTUAL UNITS. STATED SQUARE FOOTAGES ARE RANGES FOR A PARTICULAR UNITTYPE AND ARE MEASURED TO THE EXTERIOR BOUNDARIES OF THE FINAL DETAIL OF THE FINAL DETAIL OF THE FINAL DETAIL OF THE RESIDENCES. UNITS SHOWN ARE EXAMPLES OF UNITTYPES AND MAY NOT DEPICT ACTUAL UNITS. STATED SQUARE FOOTAGES ARE RANGES FOR A PARTICULAR UNITTYPE AND ARE MEASURED TO THE EXTERIOR BOUNDARIES OF THE FINAL DETAIL ONLY INCLUDES THE INTERIOR SOURCE FOR A PARTICULAR UNITTYPE AND ARE MEASURED TO THE EXTERIOR BOUNDARIES OF UNITTYPES AND MAY USING THE DESCRIPTION AND DEFINITION OF THE FUNIT. SET FORTH IN THE DESCRIPTION AND DEFINITION OF THE FINAL DETAIL ONLY INCLUDED STREET THE FORTH IN THE DESCRIPTION AND DETAIL ONLY INCLUDES THE INTERIOR BOUNDARIES OF UNIT TYPE AND MAY USING THE PROSPECTUS (WHICH GENERALLY ONLY INCLUDES THE INTERIOR DETAIL ONLY INCLUDES THE INTERIOR BOUNDARIES OF UNIT. SET FORTH IN THE DESCRIPTION AND OTHER MATTERS OF DETAIL ARE CONCEPTUAL ONLY INCLUDED IN THE PROSPECTUS (WHICH GENERALLY ONLY INCLUDES THE INTERIOR DETAIL ONLY INCLUDED IN THE PROSPECTUS (WHICH GENERALLY ONLY INCLUDES THE INTERIOR DETAIL ONLY INCLUDED IN THE PROSPECTUS (WHICH GENERALLY ONLY INCLUDES THE INTERIOR DESCRIPTION AND ANY OF THE FINAL WOULD NOT THE PROSPECTUS (WHICH GENERALLY ONLY INCLUDES THE INTERIOR DESCRIPTION AND ANY OF THE FINAL WOULD NOT THE PROSPECTUS (WHICH GENERALLY ONLY INCLUDES THE INTERIOR DESCRIPTION AND AND THE PROSPECTUS (WHICH GENERALLY ONLY INCLUDES THE INTERIOR DESCRIPTION AND ANY OF THE FINAL WOULD NOT THE PROSPECTUS (WHICH GENERALLY ONLY INCLUDES THE INTERIOR ONLY INCLUDES THE FINAL WOULD NOT THE PROSPECTUS (WHICH GENERALLY ONLY INCLUDES THE RESIDENC

SPEAKEASY COLLECTION

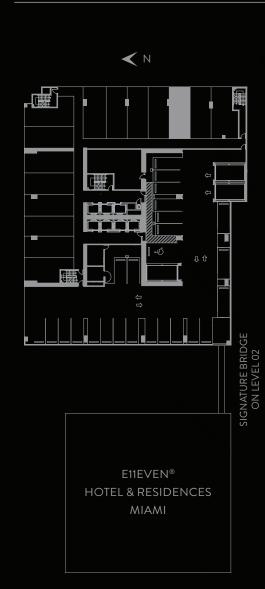
RESIDENCE

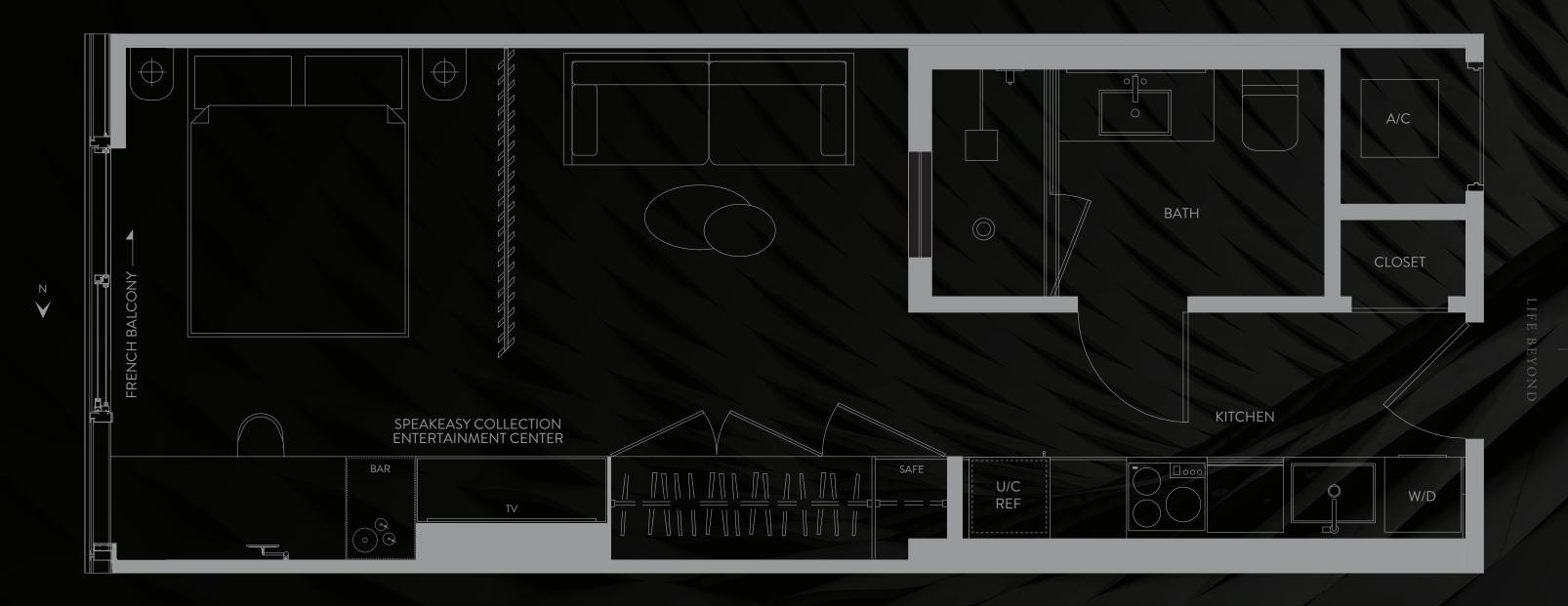
19

STUDO | 1 BATH

LEVEL 7

LIVING AREA: 501 S.F. | 46.54 M2



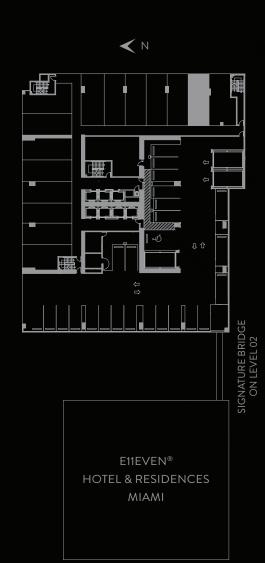


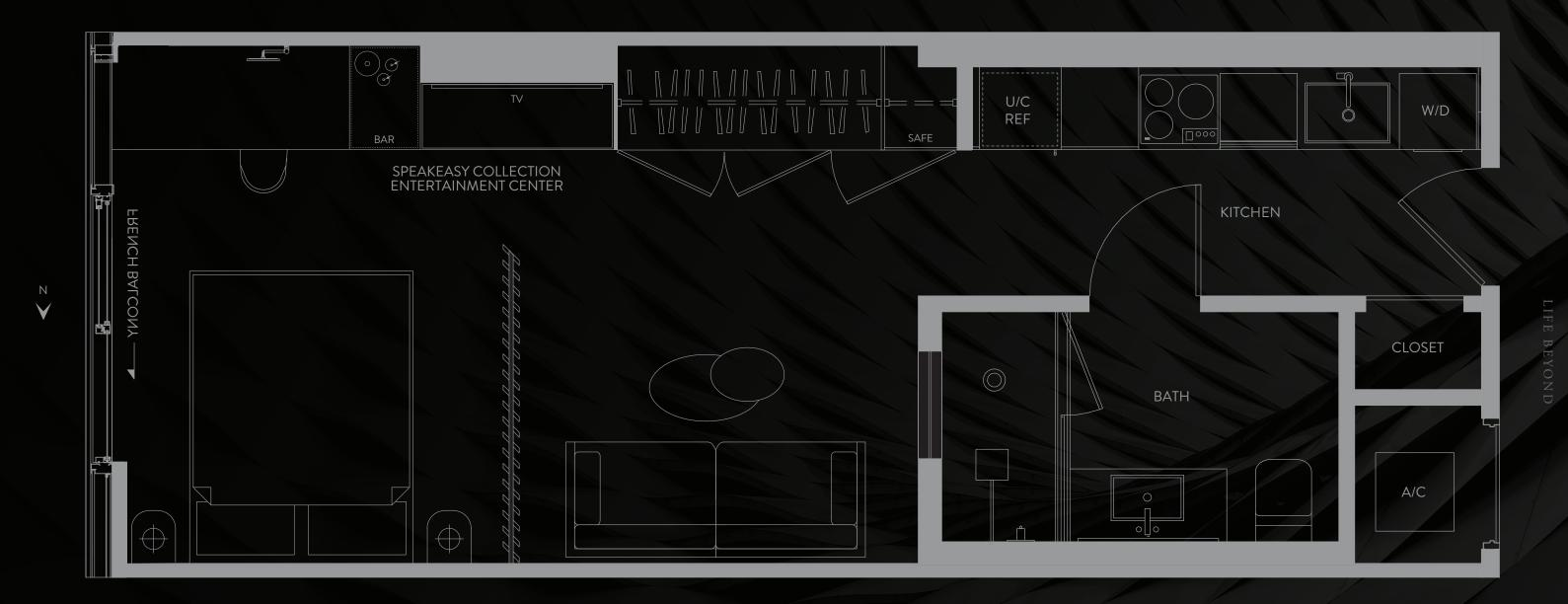
THESE DRAWINGS ARE CONCEPTUAL ONLY AND ARE FOR THE CONVENIENCE OF REFERENCE. THEY SHOULD NOT BE RELIED UPON AS REPRESENTATIONS, EXPRESS OR IMPLIED, OF THE FINAL DETAIL OF THE RESIDENCES. UNITS SHOWN ARE EXAMPLES OF UNITTYPES AND MAY NOT DEPICT ACTUAL UNITS. STATED SQUARE FOOTAGES ARE RANGES FOR A PARTICULAR UNITTYPE AND ARE MEASURED TO THE EXTERIOR BOUNDARIES OF THE FINAL DETAIL OF THE FINAL DETAIL OF THE FINAL DETAIL OF THE RESIDENCES. UNITS SHOWN ARE EXAMPLES OF UNITTYPES AND MAY NOT DEPICT ACTUAL UNITS. STATED SQUARE FOOTAGES ARE RANGES FOR A PARTICULAR UNITTYPE AND ARE MEASURED TO THE EXTERIOR BOUNDARIES OF THE FINAL DETAIL ONLY INCLUDES THE INTERIOR SOURCE FOR A PARTICULAR UNITTYPE AND ARE MEASURED TO THE EXTERIOR BOUNDARIES OF UNITTYPES AND MAY USING THE DESCRIPTION AND DEFINITION OF THE FUNIT. SET FORTH IN THE DESCRIPTION AND DEFINITION OF THE FINAL DETAIL ONLY INCLUDED STREET THE FORTH IN THE DESCRIPTION AND DETAIL ONLY INCLUDES THE INTERIOR BOUNDARIES OF UNIT TYPE AND MAY USING THE PROSPECTUS (WHICH GENERALLY ONLY INCLUDES THE INTERIOR DETAIL ONLY INCLUDES THE INTERIOR BOUNDARIES OF UNIT. SET FORTH IN THE DESCRIPTION AND OTHER MATTERS OF DETAIL ARE CONCEPTUAL ONLY INCLUDED IN THE PROSPECTUS (WHICH GENERALLY ONLY INCLUDES THE INTERIOR DETAIL ONLY INCLUDED IN THE PROSPECTUS (WHICH GENERALLY ONLY INCLUDES THE INTERIOR DETAIL ONLY INCLUDED IN THE PROSPECTUS (WHICH GENERALLY ONLY INCLUDES THE INTERIOR DESCRIPTION AND ANY OF THE FINAL WOULD NOT THE PROSPECTUS (WHICH GENERALLY ONLY INCLUDES THE INTERIOR DESCRIPTION AND ANY OF THE FINAL WOULD NOT THE PROSPECTUS (WHICH GENERALLY ONLY INCLUDES THE INTERIOR DESCRIPTION AND AND THE PROSPECTUS (WHICH GENERALLY ONLY INCLUDES THE INTERIOR DESCRIPTION AND ANY OF THE FINAL WOULD NOT THE PROSPECTUS (WHICH GENERALLY ONLY INCLUDES THE INTERIOR ONLY INCLUDES THE FINAL WOULD NOT THE PROSPECTUS (WHICH GENERALLY ONLY INCLUDES THE RESIDENC

STUDO | 1 BATH

LEVEL 7

LIVING AREA: 501 S.F. | 46.54 M2



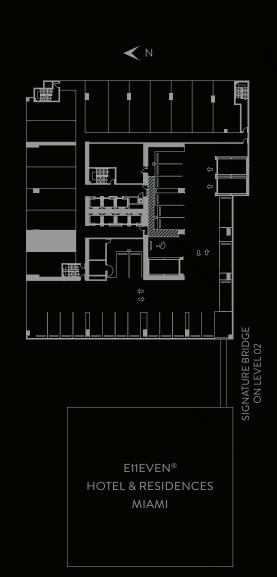


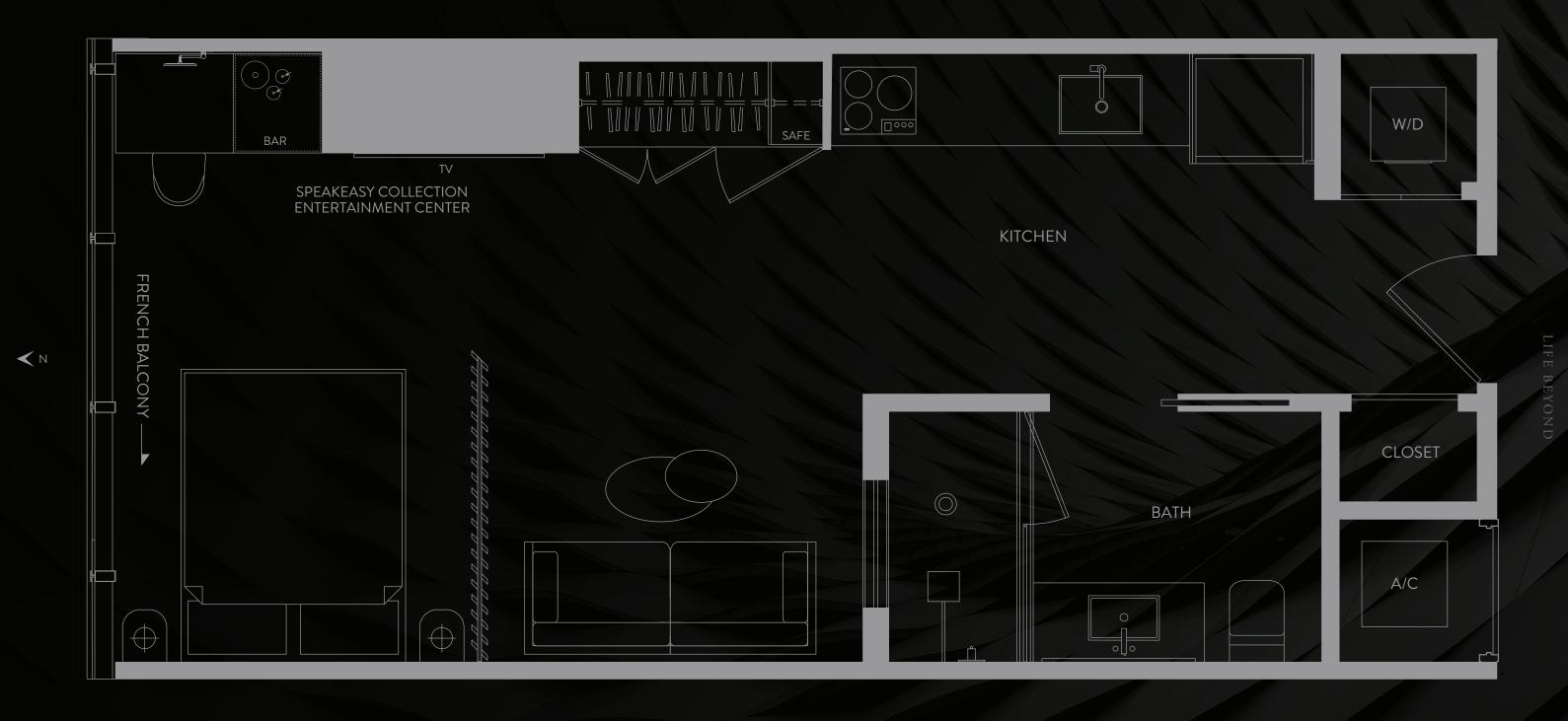
THESE DRAWINGS ARE CONCEPTUAL ONLY AND ARE FOR THE CONVENIENCE OF REFERENCE. THEY SHOULD NOT BE RELIED UPON AS REPRESENTATIONS, EXPRESS OR IMPLIED, OF THE FINAL DETAIL ONLY AND ARE FOR PARTICULAR UNITTYPE AND ARE MEASURED TO THE EXTERIOR BOUNDARIES OF THE EXTERIOR BOUNDARIES OF THE EXTERIOR WALLS AND THE CENTERLINE OF INTERIOR DEMISING WALLS ARE LARGER THAN THE AREA THAT WOULD BE DETERMINED BY USING THE DESCRIPTION AND DEFINITION OF THE "UNIT" SET FORTH IN THE DECLARATION AND/OR THE PROSPECTUS (WHICH GENERALLY ONLY INCLUDES THE INTERIOR AIRSPACE BETWEEN THE PERIMETER WALLS AND EXCLUDES INTERIOR STRUCTURAL COMPONENTS). THE AREA OF THE UNIT AS DEFINED IN THE DECLARATION AND/OR THE PROSPECTUS IS LESS THAN THE SQUARE FOOTAGE REFLECTED HERE. DEPICTIONS OF APPLIANCES, PLUMBING FIXTURES, SOFFITS, FLOOR COVERINGS AND OTHER MATTERS OF DETAIL ARE CONCEPTUAL ONLY AND ARE NOT NECESSARILY INCLUDED IN EACH UNIT. CONSULT YOUR PURCHASE AGREEMENT AND ANY ADDENDA THERETO FOR THE ITEMS INCLUDED WITH THE UNIT. DIMENSIONS AND SQUARE FOOTAGE ARE APPROXIMATE, WILL VARY WITH SPECIFIC UNIT TYPE AND MAY VARY WITH ACTUAL CONSTRUCTION. ADDITIONALLY, MEASUREMENTS OF ROOMS SET FORTH ON ANY FLOOR PLAN ARE NOMINAL AND GENERALLY TAKEN AT THE GREATEST POINTS OF EACH GIVEN ROOM (AS IF THE ROOM WERE A PERFECT RECTANGLE), WITHOUT REGARD FOR ANY CUTOUTS. UNIT ORIENTATION AND WINDOWS (INCLUDING NUMBER, SIZE, ORIENTATION AND AWNINGS), BALCONY/LANAIS (INCLUDING CONFIGURATION, SIZE AND RAILING/BALUSTRADE), STRUCTURE AND MECHANICAL CHASES MAY VARY. THE DEVELOPER EXPRESSLY RESERVES THE RIGHT TO MAKE MODIFICATIONS, REVISIONS AND CHANGES IT DEEMS DESIRABLE IN ITS SOLE AND ABSOLUTE DISCRETION AND WITHOUT NOTICE. THE FOREGOING MATTERS ARE FURTHER ADDRESSED IN THE PURCHASE AGREEMENT AND ANY ADDRESSED IN THE CONDOMINIUM DOCUMENTS.

STUDO | 1 BATH

LEVEL 8

LIVING AREA: 493 S.F. | 45.80 M2



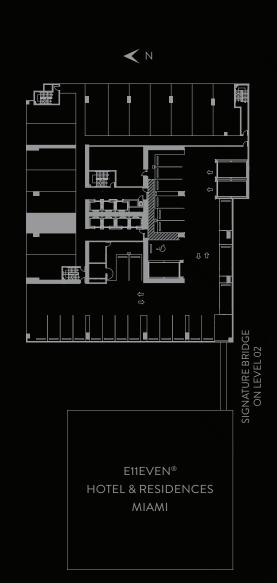


THESE DRAWINGS ARE CONCEPTUAL ONLY AND ARE FOR THE CONVENIENCE OF REFERENCE. THEY SHOULD NOT BE RELIED UPON AS REPRESENTATIONS, EXPRESS OR IMPLIED, OF THE FINAL DETAIL OF THE RESIDENCES. UNITS SHOWN ARE EXAMPLES OF UNITTYPES AND MAY NOT DEPICT ACTUAL UNITS. STATED SQUARE FOOTAGES ARE RANGES FOR A PARTICULAR UNITTYPE AND ARE MEASURED TO THE EXTERIOR BOUNDARIES OF THE FINAL DETAIL OF THE FINAL DETAIL OF THE FINAL DETAIL OF THE RESIDENCES. UNITS SHOWN ARE EXAMPLES OF UNITTYPES AND MAY NOT DEPICT ACTUAL UNITS. STATED SQUARE FOOTAGES ARE RANGES FOR A PARTICULAR UNITTYPE AND ARE MEASURED TO THE EXTERIOR BOUNDARIES OF THE FINAL DETAIL ONLY INCLUDES THE INTERIOR SOURCE FOR A PARTICULAR UNITTYPE AND ARE MEASURED TO THE EXTERIOR BOUNDARIES OF UNITTYPES AND MAY USING THE DESCRIPTION AND DEFINITION OF THE FUNIT. SET FORTH IN THE DESCRIPTION AND DEFINITION OF THE FINAL DETAIL ONLY INCLUDED STREET THE FORTH IN THE DESCRIPTION AND DETAIL ONLY INCLUDES THE INTERIOR BOUNDARIES OF UNIT TYPE AND MAY USING THE PROSPECTUS (WHICH GENERALLY ONLY INCLUDES THE INTERIOR DETAIL ONLY INCLUDES THE INTERIOR BOUNDARIES OF UNIT. SET FORTH IN THE DESCRIPTION AND OTHER MATTERS OF DETAIL ARE CONCEPTUAL ONLY INCLUDED IN THE PROSPECTUS (WHICH GENERALLY ONLY INCLUDES THE INTERIOR DETAIL ONLY INCLUDED IN THE PROSPECTUS (WHICH GENERALLY ONLY INCLUDES THE INTERIOR DETAIL ONLY INCLUDED IN THE PROSPECTUS (WHICH GENERALLY ONLY INCLUDES THE INTERIOR DESCRIPTION AND ANY OF THE FINAL WOULD NOT THE PROSPECTUS (WHICH GENERALLY ONLY INCLUDES THE INTERIOR DESCRIPTION AND ANY OF THE FINAL WOULD NOT THE PROSPECTUS (WHICH GENERALLY ONLY INCLUDES THE INTERIOR DESCRIPTION AND AND THE PROSPECTUS (WHICH GENERALLY ONLY INCLUDES THE INTERIOR DESCRIPTION AND ANY OF THE FINAL WOULD NOT THE PROSPECTUS (WHICH GENERALLY ONLY INCLUDES THE INTERIOR ONLY INCLUDES THE FINAL WOULD NOT THE PROSPECTUS (WHICH GENERALLY ONLY INCLUDES THE RESIDENC

STUDO | 1 BATH

LEVEL 8

LIVING AREA: 460 S.F. | 42.74 M2



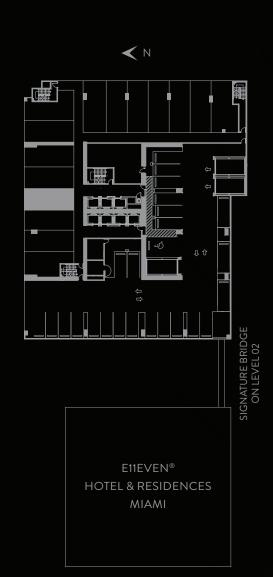


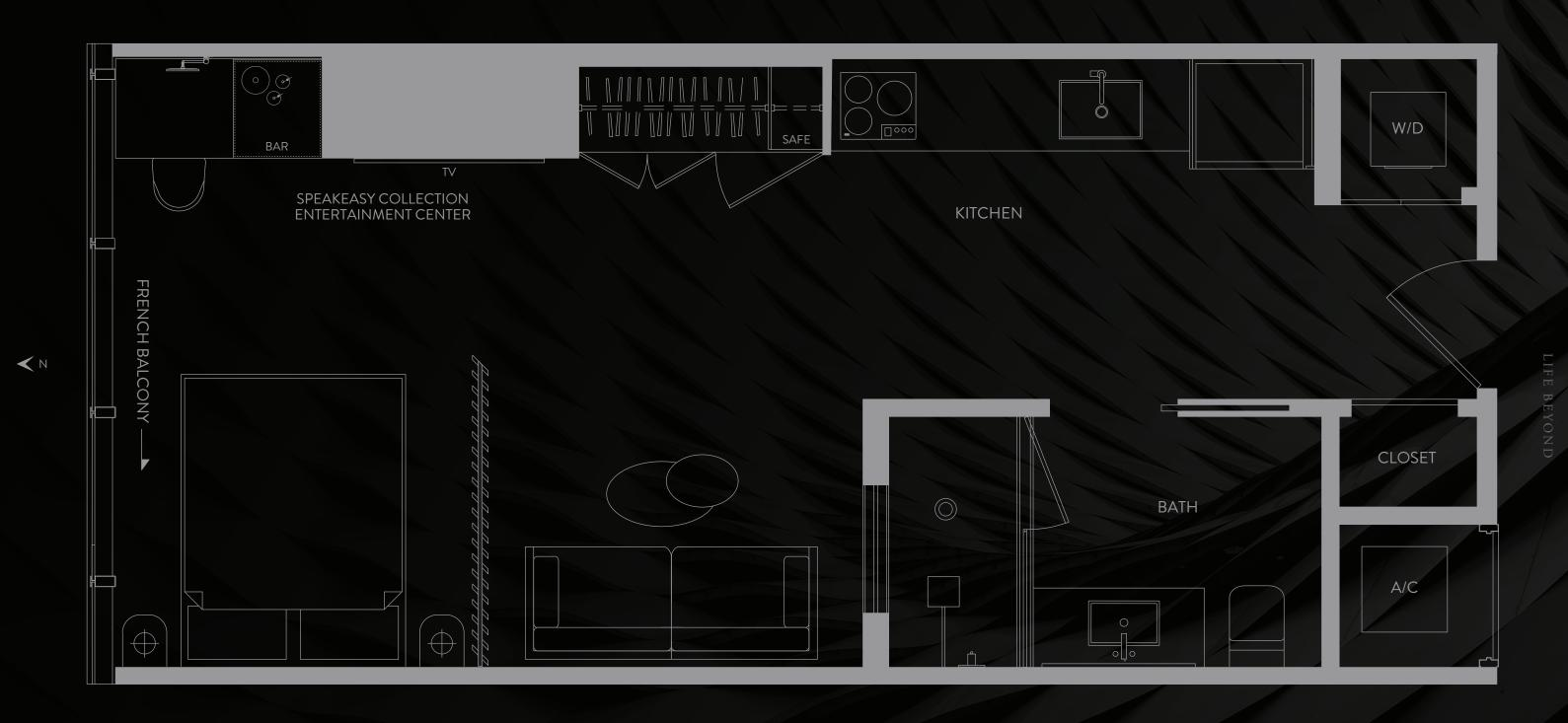
THESE DRAWINGS ARE CONCEPTUAL ONLY AND ARE FOR THE CONVENIENCE OF REFERENCE. THEY SHOULD NOT BE RELIED UPON AS REPRESENTATIONS, EXPRESS OR IMPLIED, OF THE FINAL DETAIL ONLY AND ARE FOR PARTICULAR UNITTYPE AND ARE MEASURED TO THE EXTERIOR BOUNDARIES OF THE EXTERIOR BOUNDARIES OF THE EXTERIOR WALLS AND THE CENTERLINE OF INTERIOR DEMISING WALLS ARE LARGER THAN THE AREA THAT WOULD BE DETERMINED BY USING THE DESCRIPTION AND DEFINITION OF THE "UNIT" SET FORTH IN THE DECLARATION AND/OR THE PROSPECTUS (WHICH GENERALLY ONLY INCLUDES THE INTERIOR AIRSPACE BETWEEN THE PERIMETER WALLS AND EXCLUDES INTERIOR STRUCTURAL COMPONENTS). THE AREA OF THE UNIT AS DEFINED IN THE DECLARATION AND/OR THE PROSPECTUS IS LESS THAN THE SQUARE FOOTAGE REFLECTED HERE. DEPICTIONS OF APPLIANCES, PLUMBING FIXTURES, SOFFITS, FLOOR COVERINGS AND OTHER MATTERS OF DETAIL ARE CONCEPTUAL ONLY AND ARE NOT NECESSARILY INCLUDED IN EACH UNIT. CONSULT YOUR PURCHASE AGREEMENT AND ANY ADDENDA THERETO FOR THE ITEMS INCLUDED WITH THE UNIT. DIMENSIONS AND SQUARE FOOTAGE ARE APPROXIMATE, WILL VARY WITH SPECIFIC UNIT TYPE AND MAY VARY WITH ACTUAL CONSTRUCTION. ADDITIONALLY, MEASUREMENTS OF ROOMS SET FORTH ON ANY FLOOR PLAN ARE NOMINAL AND GENERALLY TAKEN AT THE GREATEST POINTS OF EACH GIVEN ROOM (AS IF THE ROOM WERE A PERFECT RECTANGLE), WITHOUT REGARD FOR ANY CUTOUTS. UNIT ORIENTATION AND WINDOWS (INCLUDING NUMBER, SIZE, ORIENTATION AND AWNINGS), BALCONY/LANAIS (INCLUDING CONFIGURATION, SIZE AND RAILING/BALUSTRADE), STRUCTURE AND MECHANICAL CHASES MAY VARY. THE DEVELOPER EXPRESSLY RESERVES THE RIGHT TO MAKE MODIFICATIONS, REVISIONS AND CHANGES IT DEEMS DESIRABLE IN ITS SOLE AND ABSOLUTE DISCRETION AND WITHOUT NOTICE. THE FOREGOING MATTERS ARE FURTHER ADDRESSED IN THE PURCHASE AGREEMENT AND ANY ADDRESSED IN THE CONDOMINIUM DOCUMENTS.

STUDO | 1 BATH

LEVEL 8

LIVING AREA: 493 S.F. | 45.80 M2





THESE DRAWINGS ARE CONCEPTUAL ONLY AND ARE FOR THE CONVENIENCE OF REFERENCE. THEY SHOULD NOT BE RELIED UPON AS REPRESENTATIONS, EXPRESS OR IMPLIED, OF THE FINAL DETAIL OF THE RESIDENCES. UNITS SHOWN ARE EXAMPLES OF UNITTYPES AND MAY NOT DEPICT ACTUAL UNITS. STATED SQUARE FOOTAGES ARE RANGES FOR A PARTICULAR UNITTYPE AND ARE MEASURED TO THE EXTERIOR BOUNDARIES OF THE RESIDENCES. UNITS SHOWN ARE EXAMPLES OF UNITTYPES AND MAY NOT DEPICT ACTUAL UNITS. STATED SQUARE FOOTAGES ARE RANGES FOR A PARTICULAR UNITTYPE AND ARE MEASURED TO THE EXTERIOR BOUNDARIES OF THE FINAL DETAIL OF THE RESIDENCES. UNITS SHOWN ARE EXAMPLES OF UNITTYPES AND MAY NOT DEPICT ACTUAL UNITS. STATED SQUARE FOOTAGES ARE RANGES FOR A PARTICULAR UNITTYPE AND ARE MEASURED TO THE EXTERIOR BOUNDARIES OF UNITTYPES AND MAY UNIT OF THE FINAL DETAIL OF THE FORTH IN THE DECLARATION AND OF THE FUNIT'S STATED SQUARE FOOTAGES ARE RANGES FOR A PARTICULAR UNITTYPE AND ARE DETAIL OF THE FORTH IN THE DECLARATION AND OFTEN THE PROSPECTUS IS STRUCTURED. THE OPEN THE FORTH IN THE DECLARATION AND OTHER MATTERS OF DETAIL ARE CONCEPTUAL ONLY AND ARE NOT NECESSARILY INCLUDED IN EACH UNIT. CONSULT YOUR PURCHASE AGREEMENT AND ANY ADDENDA THERETO FOR THE FINAL DETAIL OF THE RESIDENCES. UNIT YPE AND MAY UNIT OF THE FORTH IN THE DECLARATION AND OTHER MATTERS OF DETAIL OF THE FORTH IN THE DECLARATION AND ANY ADDENDA THERETO FOR THE FINAL DECLARATION AND ANY ADDENDA THERETO FOR THE FINAL DECLARATION AND ANY ADDENDA THE RESIDENCE. UNIT TYPE AND MAY VARY WITH ACTUAL CONSTRUCTION. ADDITION AND ANY ADDENDA THERETO AND THE PROSPECTUS IS SERVED TO THE FORTH ON THE PROSPECTUS IN THE PROSPECTUS IN THE PROSPECTUS IS SERVED TO THE FINAL DECLARATION AND ANY ADDENDA THERETO FOR THE FINAL DECLARATION AND ANY ADDENDA THE RESIDENCE. UNIT TYPE AND MAY VARY WITH ACTUAL CONSTRUCT

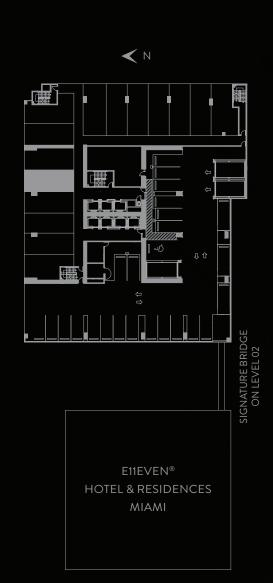
SPEAKEASY COLLECTION

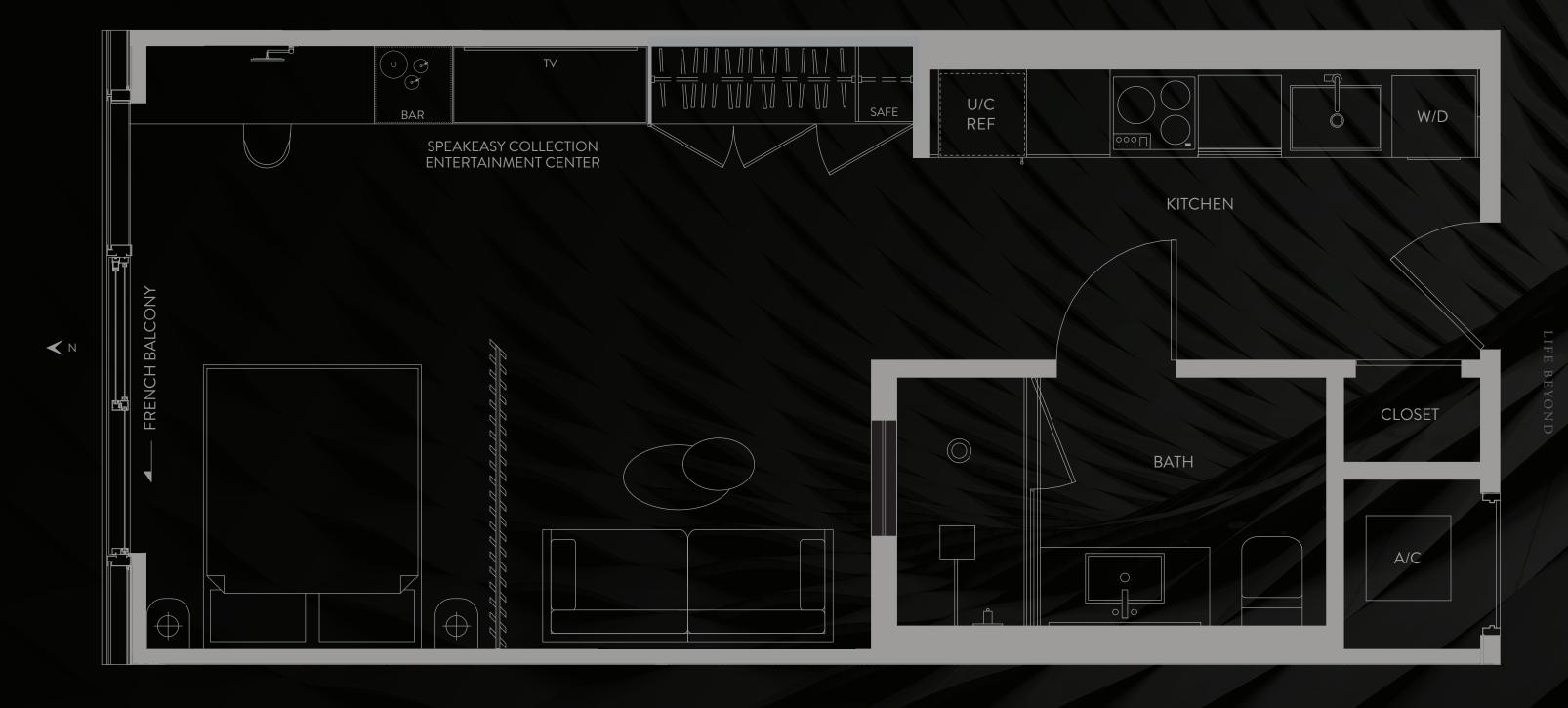
RESIDENCE

STUDO | 1 BATH

LEVEL 8

LIVING AREA: 493 S.F. | 45.80 M2



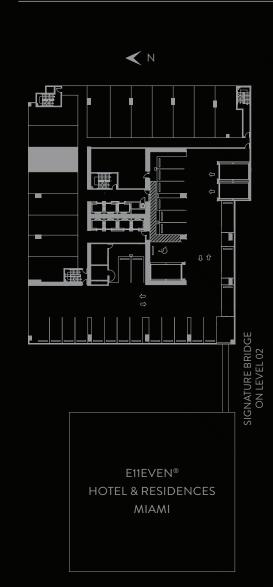



THESE DRAWINGS ARE CONCEPTUAL ONLY AND ARE FOR THE CONVENIENCE OF REFERENCE. THEY SHOULD NOT BE RELIED UPON AS REPRESENTATIONS, EXPRESS OR IMPLIED, OF THE FINAL DETAIL OF THE RESIDENCES. UNITS SHOWN ARE EXAMPLES OF UNITTYPES AND MAY NOT DEPICT ACTUAL UNITS. STATED SQUARE FOOTAGES ARE RANGES FOR A PARTICULAR UNITTYPE AND ARE MEASURED TO THE EXTERIOR BOUNDARIES OF THE RESIDENCES. UNITS SHOWN ARE EXAMPLES OF UNITTYPES AND MAY NOT DEPICT ACTUAL UNITS. STATED SQUARE FOOTAGES ARE RANGES FOR A PARTICULAR UNITTYPE AND ARE MEASURED TO THE EXTERIOR BOUNDARIES OF THE FINAL DETAIL OF THE RESIDENCES. UNITS SHOWN ARE EXAMPLES OF UNITTYPES AND MAY NOT DEPICT ACTUAL UNITS. STATED SQUARE FOOTAGES ARE RANGES FOR A PARTICULAR UNITTYPE AND ARE MEASURED TO THE EXTERIOR BOUNDARIES OF UNITTYPES AND MAY UNIT OF THE FINAL DETAIL OF THE FORTH IN THE DECLARATION AND OF THE FUNIT'S STATED SQUARE FOOTAGES ARE RANGES FOR A PARTICULAR UNITTYPE AND ARE DETAIL OF THE FORTH IN THE DECLARATION AND OFTEN THE PROSPECTUS IS STRUCTURED. THE OPEN THE FORTH IN THE DECLARATION AND OTHER MATTERS OF DETAIL ARE CONCEPTUAL ONLY AND ARE NOT NECESSARILY INCLUDED IN EACH UNIT. CONSULT YOUR PURCHASE AGREEMENT AND ANY ADDENDA THERETO FOR THE FINAL DETAIL OF THE RESIDENCES. UNIT YPE AND MAY UNIT OF THE FORTH IN THE DECLARATION AND OTHER MATTERS OF DETAIL OF THE FORTH IN THE DECLARATION AND ANY ADDENDA THERETO FOR THE FINAL DECLARATION AND ANY ADDENDA THERETO FOR THE FINAL DECLARATION AND ANY ADDENDA THE RESIDENCE. UNIT TYPE AND MAY VARY WITH ACTUAL CONSTRUCTION. ADDITION AND ANY ADDENDA THERETO AND THE PROSPECTUS IS SERVED TO THE FORTH ON THE PROSPECTUS IN THE PROSPECTUS IN THE PROSPECTUS IS SERVED TO THE FINAL DECLARATION AND ANY ADDENDA THERETO FOR THE FINAL DECLARATION AND ANY ADDENDA THE RESIDENCE. UNIT TYPE AND MAY VARY WITH ACTUAL CONSTRUCT

STUDO | 1 BATH

LEVEL 8

LIVING AREA: 532 S.F. | 45.42 M2





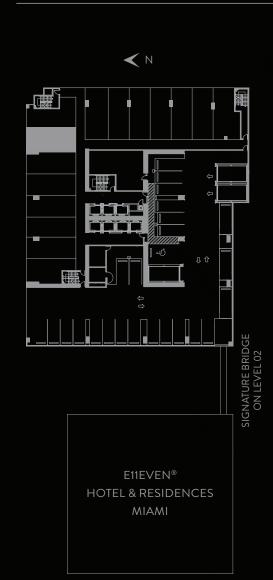
THESE DRAWINGS ARE CONCEPTUAL ONLY AND ARE FOR THE CONVENIENCE OF REFERENCE. THEY SHOULD NOT BE RELIED UPON AS REPRESENTATIONS, EXPRESS OR IMPLIED, OF THE FINAL DETAIL ONLY AND ARE FOR PARTICULAR UNITTYPE AND ARE MEASURED TO THE EXTERIOR BOUNDARIES OF THE EXTERIOR BOUNDARIES OF THE EXTERIOR WALLS AND THE CENTERLINE OF INTERIOR DEMISING WALLS ARE LARGER THAN THE AREA THAT WOULD BE DETERMINED BY USING THE DESCRIPTION AND DEFINITION OF THE "UNIT" SET FORTH IN THE DECLARATION AND/OR THE PROSPECTUS (WHICH GENERALLY ONLY INCLUDES THE INTERIOR AIRSPACE BETWEEN THE PERIMETER WALLS AND EXCLUDES INTERIOR STRUCTURAL COMPONENTS). THE AREA OF THE UNIT AS DEFINED IN THE DECLARATION AND/OR THE PROSPECTUS IS LESS THAN THE SQUARE FOOTAGE REFLECTED HERE. DEPICTIONS OF APPLIANCES, PLUMBING FIXTURES, SOFFITS, FLOOR COVERINGS AND OTHER MATTERS OF DETAIL ARE CONCEPTUAL ONLY AND ARE NOT NECESSARILY INCLUDED IN EACH UNIT. CONSULT YOUR PURCHASE AGREEMENT AND ANY ADDENDA THERETO FOR THE ITEMS INCLUDED WITH THE UNIT. DIMENSIONS AND SQUARE FOOTAGE ARE APPROXIMATE, WILL VARY WITH SPECIFIC UNIT TYPE AND MAY VARY WITH ACTUAL CONSTRUCTION. ADDITIONALLY, MEASUREMENTS OF ROOMS SET FORTH ON ANY FLOOR PLAN ARE NOMINAL AND GENERALLY TAKEN AT THE GREATEST POINTS OF EACH GIVEN ROOM (AS IF THE ROOM WERE A PERFECT RECTANGLE), WITHOUT REGARD FOR ANY CUTOUTS. UNIT ORIENTATION AND WINDOWS (INCLUDING NUMBER, SIZE, ORIENTATION AND AWNINGS), BALCONY/LANAIS (INCLUDING CONFIGURATION, SIZE AND RAILING/BALUSTRADE), STRUCTURE AND MECHANICAL CHASES MAY VARY. THE DEVELOPER EXPRESSLY RESERVES THE RIGHT TO MAKE MODIFICATIONS, REVISIONS AND CHANGES IT DEEMS DESIRABLE IN ITS SOLE AND ABSOLUTE DISCRETION AND WITHOUT NOTICE. THE FOREGOING MATTERS ARE FURTHER ADDRESSED IN THE PURCHASE AGREEMENT AND ANY ADDRESSED IN THE CONDOMINIUM DOCUMENTS.

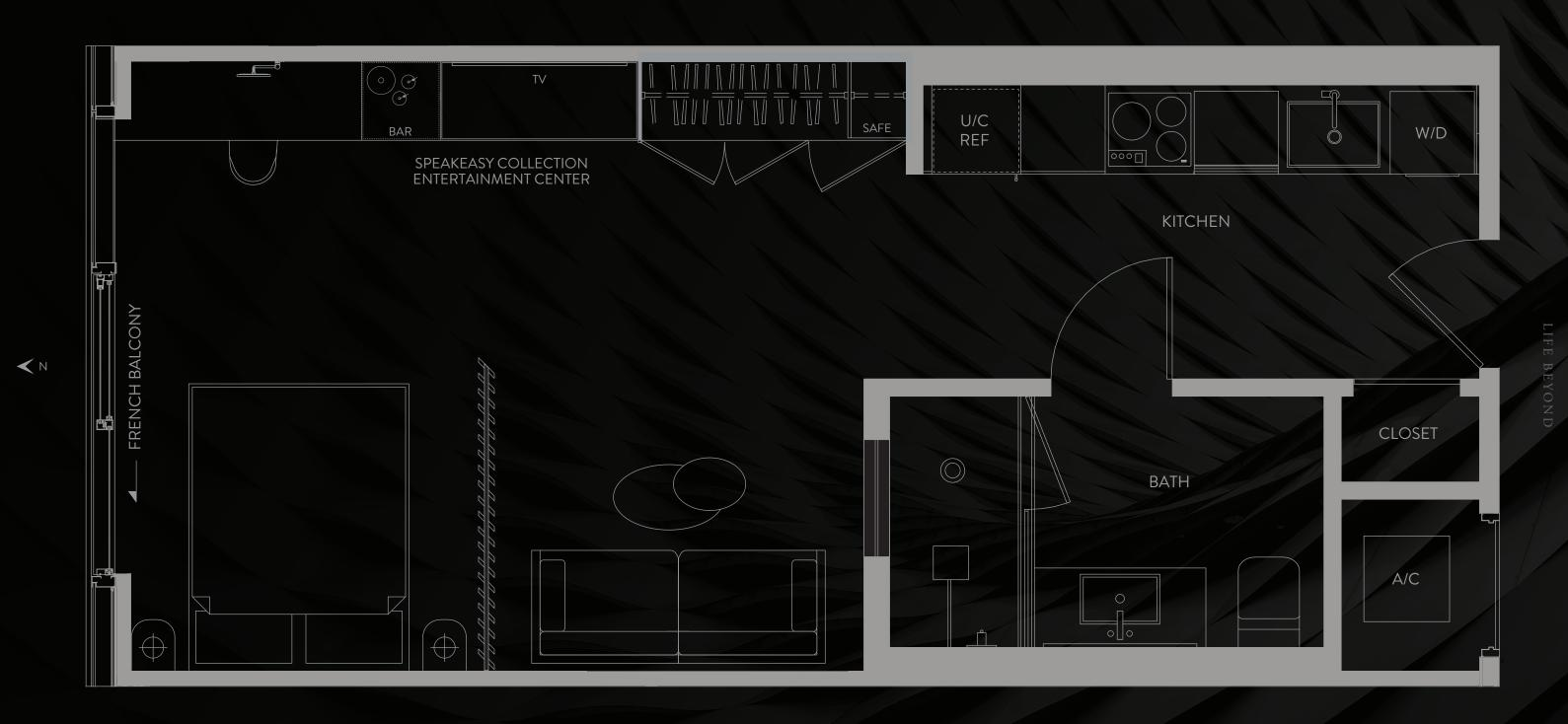
LEVEL 8

E BEYOND

STUDO | 1 BATH LEVEL 8

LIVING AREA: 532 S.F. | 49.42 M2





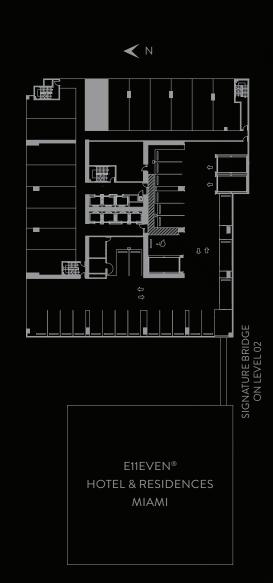
THESE DRAWINGS ARE CONCEPTUAL ONLY AND ARE FOR THE CONVENIENCE OF REFERENCE. THEY SHOULD NOT BE RELIED UPON AS REPRESENTATIONS, EXPRESS OR IMPLIED, OF THE FINAL DETAIL ONLY AND ARE FOR PARTICULAR UNITTYPE AND ARE MEASURED TO THE EXTERIOR BOUNDARIES OF THE EXTERIOR BOUNDARIES OF THE EXTERIOR WALLS AND THE CENTERLINE OF INTERIOR DEMISING WALLS ARE LARGER THAN THE AREA THAT WOULD BE DETERMINED BY USING THE DESCRIPTION AND DEFINITION OF THE "UNIT" SET FORTH IN THE DECLARATION AND/OR THE PROSPECTUS (WHICH GENERALLY ONLY INCLUDES THE INTERIOR AIRSPACE BETWEEN THE PERIMETER WALLS AND EXCLUDES INTERIOR STRUCTURAL COMPONENTS). THE AREA OF THE UNIT AS DEFINED IN THE DECLARATION AND/OR THE PROSPECTUS IS LESS THAN THE SQUARE FOOTAGE REFLECTED HERE. DEPICTIONS OF APPLIANCES, PLUMBING FIXTURES, SOFFITS, FLOOR COVERINGS AND OTHER MATTERS OF DETAIL ARE CONCEPTUAL ONLY AND ARE NOT NECESSARILY INCLUDED IN EACH UNIT. CONSULT YOUR PURCHASE AGREEMENT AND ANY ADDENDA THERETO FOR THE ITEMS INCLUDED WITH THE UNIT. DIMENSIONS AND SQUARE FOOTAGE ARE APPROXIMATE, WILL VARY WITH SPECIFIC UNIT TYPE AND MAY VARY WITH ACTUAL CONSTRUCTION. ADDITIONALLY, MEASUREMENTS OF ROOMS SET FORTH ON ANY FLOOR PLAN ARE NOMINAL AND GENERALLY TAKEN AT THE GREATEST POINTS OF EACH GIVEN ROOM (AS IF THE ROOM WERE A PERFECT RECTANGLE), WITHOUT REGARD FOR ANY CUTOUTS. UNIT ORIENTATION AND WINDOWS (INCLUDING NUMBER, SIZE, ORIENTATION AND AWNINGS), BALCONY/LANAIS (INCLUDING CONFIGURATION, SIZE AND RAILING/BALUSTRADE), STRUCTURE AND MECHANICAL CHASES MAY VARY. THE DEVELOPER EXPRESSLY RESERVES THE RIGHT TO MAKE MODIFICATIONS, REVISIONS AND CHANGES IT DEEMS DESIRABLE IN ITS SOLE AND ABSOLUTE DISCRETION AND WITHOUT NOTICE. THE FOREGOING MATTERS ARE FURTHER ADDRESSED IN THE PURCHASE AGREEMENT AND ANY ADDRESSED IN THE CONDOMINIUM DOCUMENTS.

RESIDENCE

STUDO | 1 BATH

LEVEL 8

LIVING AREA: 553 S.F. | 51.37 M2





THESE DRAWINGS ARE CONCEPTUAL ONLY AND ARE FOR THE CONVENIENCE OF REFERENCE. THEY SHOULD NOT BE RELIED UPON AS REPRESENTATIONS, EXPRESS OR IMPLIED, OF THE FINAL DETAIL OF THE EXTERIOR BOUNDARIES OF THE EXTERIOR BOUNDARIES OF THE EXTERIOR WALLS AND THE CENTERLINE OF INTERIOR DEMISING WALLS ARE LARGER THAN THE AREA THAT WOULD BE DETERMINED BY USING THE DECLARATION AND/OR THE PROSPECTUS (WHICH GENERALLY ONLY INCLUDES THE INTERIOR AIRSPACE BETWEEN THE PERIMETER WALLS AND EXCLUDES INTERIOR STRUCTURAL COMPONENTS). THE AREA OF THE UNIT AS DEFINED IN THE DECLARATION AND/OR THE PROSPECTUS IS LESS THAN THE SQUARE FOOTAGE REFLECTED HERE. DEPICTIONS OF APPLIANCES, PLUMBING FIXTURES, SOFFITS, FLOOR COVERINGS AND OTHER MATTERS OF DETAIL ARE CONCEPTUAL ONLY AND ARE NOT NECESSARILY INCLUDED IN EACH UNIT. CONSULT YOUR PURCHASE AGREEMENT AND ANY ADDENDA THERETO FOR THE ITEMS INCLUDED WITH THE UNIT. DIMENSIONS AND SQUARE FOOTAGE ARE APPROXIMATE, WILL VARY WITH SPECIFIC UNIT TYPE AND MAY VARY WITH ACTUAL CONSTRUCTION. ADDITIONALLY, MEASUREMENTS OF ROOMS SET FORTH ON ANY FLOOR PLAN ARE NOMINAL AND GENERALLY TAKEN AT THE GREATEST POINTS OF EACH GIVEN ROOM (AS IF THE ROOM WERE A PERFECT RECTANGLE), WITHOUT REGARD FOR ANY CUTOUTS. UNIT ORIENTATION AND WINDOWS (INCLUDING NUMBER, SIZE, ORIENTATION AND AWNINGS), BALCONY/LANAIS (INCLUDING CONFIGURATION, SIZE AND RAILING/BALUSTRADE), STRUCTURE AND MECHANICAL CHASES MAY VARY. THE DEVELOPER EXPRESSLY RESERVES THE RIGHT TO MAKE MODIFICATIONS, REVISIONS AND CHANGES IT DEEMS DESIRABLE IN ITS SOLE AND ABSOLUTE DISCRETION AND WITHOUT NOTICE. THE FOREGOING MATTERS ARE FURTHER ADDRESSED IN THE PURCHASE AGREEMENT AND ANY ADDENDA THERETO AND THE CONDOMINIUM DOCUMENTS.

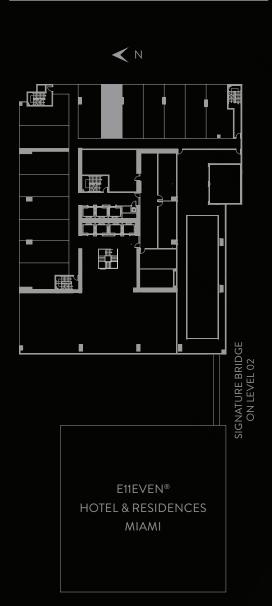
RESIDENCE

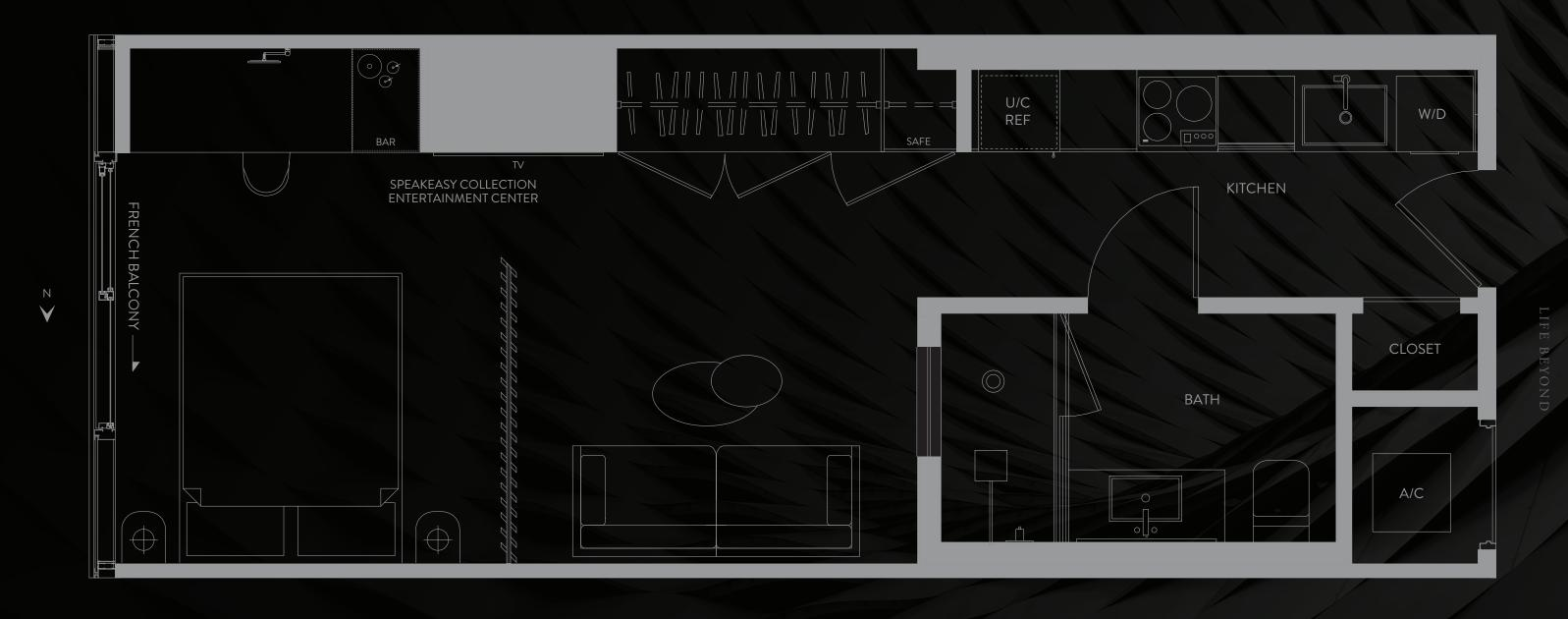
10

STUDO | 1 BATH

LEVEL 8

LIVING AREA: 501 S.F. | 46.54 M2





THESE DRAWINGS ARE CONCEPTUAL ONLY AND ARE FOR THE CONVENIENCE OF REFERENCE. THEY SHOULD NOT BE RELIED UPON AS REPRESENTATIONS, EXPRESS OR IMPLIED, OF THE FINAL DETAIL ONLY AND ARE FOR PARTICULAR UNITTYPE AND ARE MEASURED TO THE EXTERIOR BOUNDARIES OF THE EXTERIOR BOUNDARIES OF THE EXTERIOR WALLS AND THE CENTERLINE OF INTERIOR DEMISING WALLS ARE LARGER THAN THE AREA THAT WOULD BE DETERMINED BY USING THE DESCRIPTION AND DEFINITION OF THE "UNIT" SET FORTH IN THE DECLARATION AND/OR THE PROSPECTUS (WHICH GENERALLY ONLY INCLUDES THE INTERIOR AIRSPACE BETWEEN THE PERIMETER WALLS AND EXCLUDES INTERIOR STRUCTURAL COMPONENTS). THE AREA OF THE UNIT AS DEFINED IN THE DECLARATION AND/OR THE PROSPECTUS IS LESS THAN THE SQUARE FOOTAGE REFLECTED HERE. DEPICTIONS OF APPLIANCES, PLUMBING FIXTURES, SOFFITS, FLOOR COVERINGS AND OTHER MATTERS OF DETAIL ARE CONCEPTUAL ONLY AND ARE NOT NECESSARILY INCLUDED IN EACH UNIT. CONSULT YOUR PURCHASE AGREEMENT AND ANY ADDENDA THERETO FOR THE ITEMS INCLUDED WITH THE UNIT. DIMENSIONS AND SQUARE FOOTAGE ARE APPROXIMATE, WILL VARY WITH SPECIFIC UNIT TYPE AND MAY VARY WITH ACTUAL CONSTRUCTION. ADDITIONALLY, MEASUREMENTS OF ROOMS SET FORTH ON ANY FLOOR PLAN ARE NOMINAL AND GENERALLY TAKEN AT THE GREATEST POINTS OF EACH GIVEN ROOM (AS IF THE ROOM WERE A PERFECT RECTANGLE), WITHOUT REGARD FOR ANY CUTOUTS. UNIT ORIENTATION AND WINDOWS (INCLUDING NUMBER, SIZE, ORIENTATION AND AWNINGS), BALCONY/LANAIS (INCLUDING CONFIGURATION, SIZE AND RAILING/BALUSTRADE), STRUCTURE AND MECHANICAL CHASES MAY VARY. THE DEVELOPER EXPRESSLY RESERVES THE RIGHT TO MAKE MODIFICATIONS, REVISIONS AND CHANGES IT DEEMS DESIRABLE IN ITS SOLE AND ABSOLUTE DISCRETION AND WITHOUT NOTICE. THE FOREGOING MATTERS ARE FURTHER ADDRESSED IN THE PURCHASE AGREEMENT AND ANY ADDRESSED IN THE CONDOMINIUM DOCUMENTS.

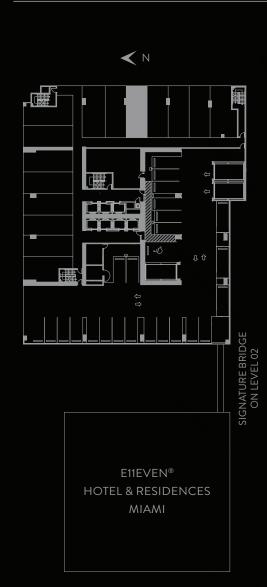


11

STUDO | 1 BATH

LEVEL 8

LIVING AREA: 501 S.F. | 46.54 M2





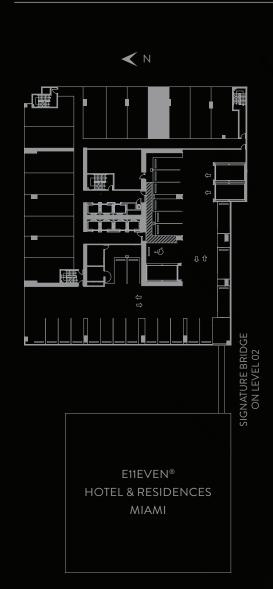
THESE DRAWINGS ARE CONCEPTUAL ONLY AND ARE FOR THE CONVENIENCE OF REFERENCE. THEY SHOULD NOT BE RELIED UPON AS REPRESENTATIONS, EXPRESS OR IMPLIED, OF THE FINAL DETAIL OF THE RESIDENCES. UNITS SHOWN ARE EXAMPLES OF UNITTYPES AND MAY NOT DEPICT ACTUAL UNITS. STATED SQUARE FOOTAGES ARE RANGES FOR A PARTICULAR UNITTYPE AND ARE MEASURED TO THE EXTERIOR BOUNDARIES OF THE FINAL DETAIL OF THE FINAL DETAIL OF THE FINAL DETAIL OF THE RESIDENCES. UNITS SHOWN ARE EXAMPLES OF UNITTYPES AND MAY NOT DEPICT ACTUAL UNITS. STATED SQUARE FOOTAGES ARE RANGES FOR A PARTICULAR UNITTYPE AND ARE MEASURED TO THE EXTERIOR BOUNDARIES OF THE FINAL DETAIL ONLY INCLUDES THE INTERIOR BOUNDARIES OF UNITTYPES AND MAY USING THE DESCRIPTION AND DEFINITION OF THE "UNIT" SET FORTH IN THE DESCRIPTION AND DEFINITION OF THE "UNIT" SET FORTH IN THE DESCRIPTION AND DEFINITION OF THE FINAL DETAIL ONLY INCLUDED STREET THE PERSON OF THE FINAL DETAIL ONLY INCLUDED STREET THE FORTH ON AND OTHER MATTERS OF DETAIL ONLY INCLUDED IN THE PROSPECTUS (WHICH GENERALLY ONLY INCLUDES THE INTERIOR DESCRIPTION AND OTHER MATTERS OF DETAIL ONLY INCLUDED TO THE EXTERIOR BOUNDARIES OF UNIT" SET FORTH IN THE DESCRIPTION AND OTHER MATTERS OF DETAIL ONLY INCLUDED THE PROSPECTUS (WHICH GENERALLY ONLY INCLUDED STREET THE PERSON OF THE FINAL DESCRIPTION AND ANY ADDITIONS OF APPLIANCES, PUMBING FIXTURES, SOFITS, FLOOR COVERINGS AND OTHER MATTERS OF DETAIL ONLY INCLUDED TO THE EXTERIOR BOUNDARIES OF UNIT TYPE AND MAY VARY WITH ACTUAL CONSTRUCTION AND ANY ADDITIONS OF APPLIANCES, PUMBING FIXTURES, SOFITS, FLOOR COVERINGS OF DETAIL ONLY INCLUDED TO THE PROSPECTUS (WHICH GENERALLY ONLY INCLUDED THE PROSPECTUS (WHICH GENERALLY ONLY INCLUDED TO THE PUMBING FIXTURES, SOFITS, FLOOR COVERINGS OF DETAIL ONLY INCLUDED TO THE PUMBING FIXTURES, SOFITS, FLOOR COVERINGS OF UNITS OF THE PUMBING FIXTURES, SOFITS, FLOOR COVERINGS, ONLY INCLUDED TO THE PUMBING

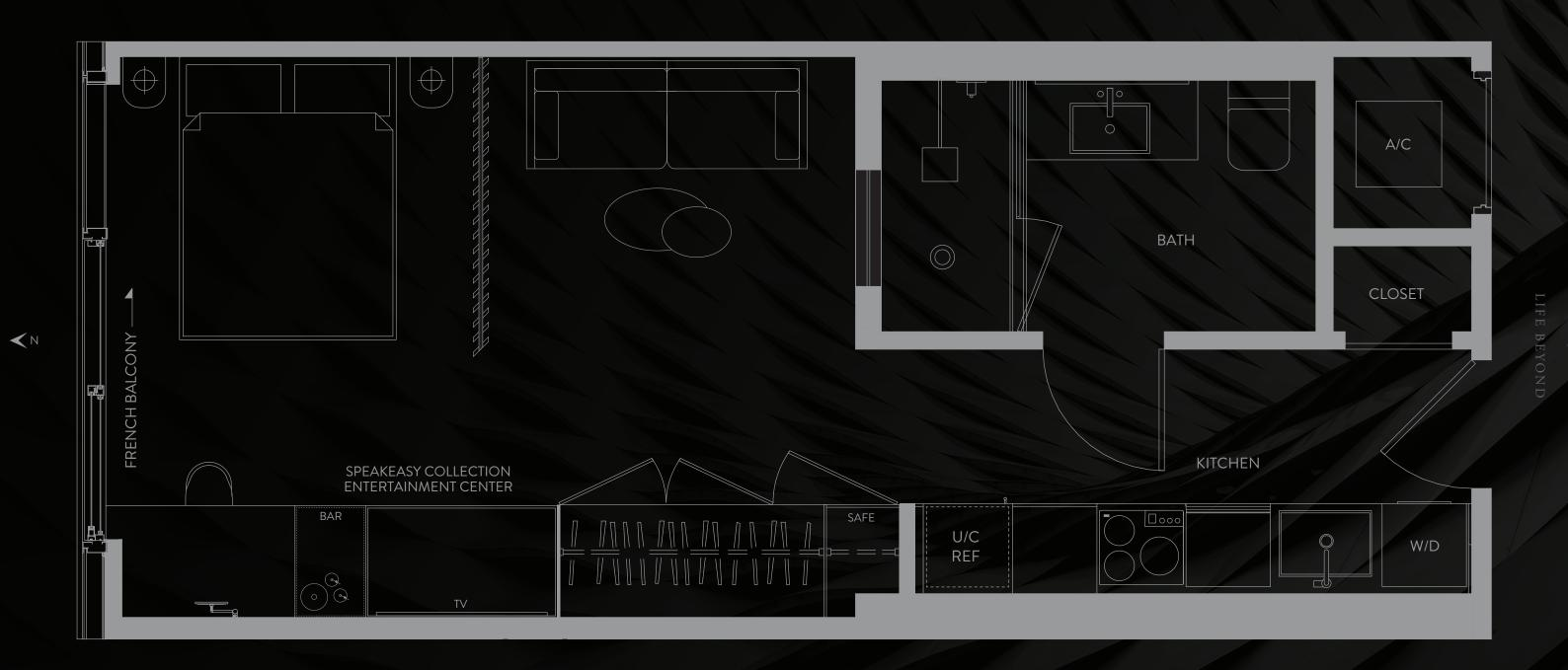
RESIDENCE

STUDO | 1 BATH

LEVEL 8

LIVING AREA: 460 S.F. | 42.74 M2





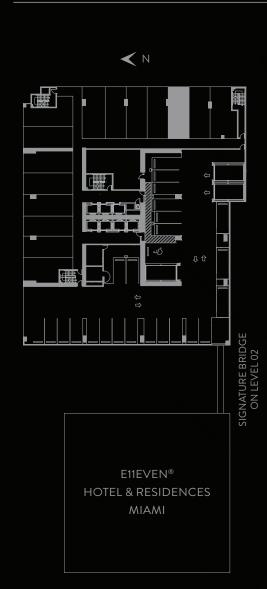
THESE DRAWINGS ARE CONCEPTUAL ONLY AND ARE FOR THE CONVENIENCE OF REFERENCE. THEY SHOULD NOT BE RELIED UPON AS REPRESENTATIONS, EXPRESS OR IMPLIED, OF THE FINAL DETAIL OF THE RESIDENCES. UNITS SHOWN ARE EXAMPLES OF UNITTYPES AND MAY NOT DEPICT ACTUAL UNITS. STATED SQUARE FOOTAGES ARE RANGES FOR A PARTICULAR UNITTYPE AND ARE MEASURED TO THE EXTERIOR BOUNDARIES OF THE FINAL DETAIL OF THE FINAL DETAIL OF THE FINAL DETAIL OF THE RESIDENCES. UNITS SHOWN ARE EXAMPLES OF UNITTYPES AND MAY NOT DEPICT ACTUAL UNITS. STATED SQUARE FOOTAGES ARE RANGES FOR A PARTICULAR UNITTYPE AND ARE MEASURED TO THE EXTERIOR BOUNDARIES OF THE FINAL DETAIL ONLY INCLUDES THE INTERIOR BOUNDARIES OF UNITTYPES AND MAY USING THE DESCRIPTION AND DEFINITION OF THE "UNIT" SET FORTH IN THE DESCRIPTION AND DEFINITION OF THE "UNIT" SET FORTH IN THE DESCRIPTION AND DEFINITION OF THE FINAL DETAIL ONLY INCLUDED STREET THE PERSON OF THE FINAL DETAIL ONLY INCLUDED STREET THE FORTH ON AND OTHER MATTERS OF DETAIL ONLY INCLUDED IN THE PROSPECTUS (WHICH GENERALLY ONLY INCLUDES THE INTERIOR DESCRIPTION AND OTHER MATTERS OF DETAIL ONLY INCLUDED TO THE EXTERIOR BOUNDARIES OF UNIT" SET FORTH IN THE DESCRIPTION AND OTHER MATTERS OF DETAIL ONLY INCLUDED THE PROSPECTUS (WHICH GENERALLY ONLY INCLUDED STREET THE PERSON OF THE FINAL DESCRIPTION AND ANY ADDITIONS OF APPLIANCES, PUMBING FIXTURES, SOFITS, FLOOR COVERINGS AND OTHER MATTERS OF DETAIL ONLY INCLUDED TO THE EXTERIOR BOUNDARIES OF UNIT TYPE AND MAY VARY WITH ACTUAL CONSTRUCTION AND ANY ADDITIONS OF APPLIANCES, PUMBING FIXTURES, SOFITS, FLOOR COVERINGS OF DETAIL ONLY INCLUDED TO THE PROSPECTUS (WHICH GENERALLY ONLY INCLUDED THE PROSPECTUS (WHICH GENERALLY ONLY INCLUDED TO THE PUMBING FIXTURES, SOFITS, FLOOR COVERINGS OF DETAIL ONLY INCLUDED TO THE PUMBING FIXTURES, SOFITS, FLOOR COVERINGS OF UNITS OF THE PUMBING FIXTURES, SOFITS, FLOOR COVERINGS, ONLY INCLUDED TO THE PUMBING

13

STUDO | 1 BATH

LEVEL 8

LIVING AREA: 501 S.F. | 46.54 M2





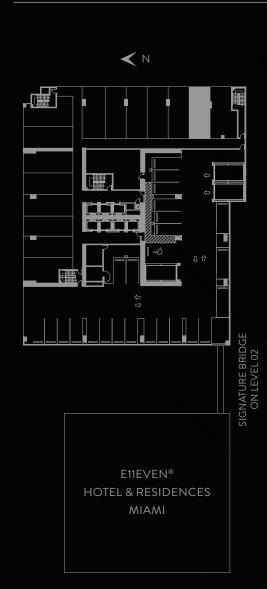
THESE DRAWINGS ARE CONCEPTUAL ONLY AND ARE FOR THE CONVENIENCE OF REFERENCE. THEY SHOULD NOT BE RELIED UPON AS REPRESENTATIONS, EXPRESS OR IMPLIED, OF THE FINAL DETAIL OF THE EXTERIOR BOUNDARIES OF THE EXTERIOR BOUNDARIES OF THE EXTERIOR WALLS AND THE CENTERLINE OF INTERIOR DEMISING WALLS ARE LARGER THAN THE AREA THAT WOULD BE DETERMINED BY USING THE DECLARATION AND/OR THE PROSPECTUS (WHICH GENERALLY ONLY INCLUDES THE INTERIOR AIRSPACE BETWEEN THE PERIMETER WALLS AND EXCLUDES INTERIOR STRUCTURAL COMPONENTS). THE AREA OF THE UNIT AS DEFINED IN THE DECLARATION AND/OR THE PROSPECTUS IS LESS THAN THE SQUARE FOOTAGE REFLECTED HERE. DEPICTIONS OF APPLIANCES, PLUMBING FIXTURES, SOFFITS, FLOOR COVERINGS AND OTHER MATTERS OF DETAIL ARE CONCEPTUAL ONLY AND ARE NOT NECESSARILY INCLUDED IN EACH UNIT. CONSULT YOUR PURCHASE AGREEMENT AND ANY ADDENDA THERETO FOR THE ITEMS INCLUDED WITH THE UNIT. DIMENSIONS AND SQUARE FOOTAGE ARE APPROXIMATE, WILL VARY WITH SPECIFIC UNIT TYPE AND MAY VARY WITH ACTUAL CONSTRUCTION. ADDITIONALLY, MEASUREMENTS OF ROOMS SET FORTH ON ANY FLOOR PLAN ARE NOMINAL AND GENERALLY TAKEN AT THE GREATEST POINTS OF EACH GIVEN ROOM (AS IF THE ROOM WERE A PERFECT RECTANGLE), WITHOUT REGARD FOR ANY CUTOUTS. UNIT ORIENTATION AND WINDOWS (INCLUDING NUMBER, SIZE, ORIENTATION AND AWNINGS), BALCONY/LANAIS (INCLUDING CONFIGURATION, SIZE AND RAILING/BALUSTRADE), STRUCTURE AND MECHANICAL CHASES MAY VARY. THE DEVELOPER EXPRESSLY RESERVES THE RIGHT TO MAKE MODIFICATIONS, REVISIONS AND CHANGES IT DEEMS DESIRABLE IN ITS SOLE AND ABSOLUTE DISCRETION AND WITHOUT NOTICE. THE FOREGOING MATTERS ARE FURTHER ADDRESSED IN THE PURCHASE AGREEMENT AND ANY ADDENDA THERETO AND THE CONDOMINIUM DOCUMENTS.

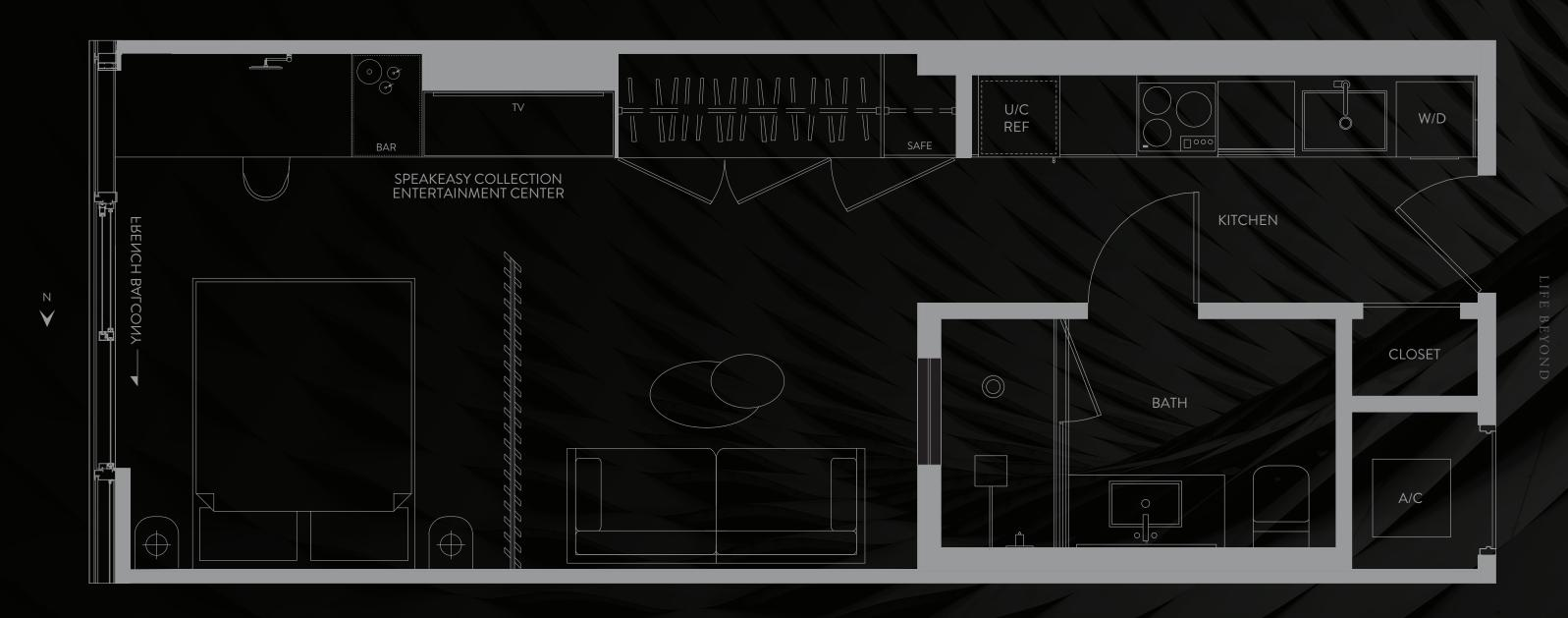


STUDO | 1 BATH

LEVEL 8

LIVING AREA: 501 S.F. | 46.54 M2






THESE DRAWINGS ARE CONCEPTUAL ONLY AND ARE FOR THE CONVENIENCE OF REFERENCE. THEY SHOULD NOT BE RELIED UPON AS REPRESENTATIONS, EXPRESS OR IMPLIED, OF THE FINAL DETAIL OF THE RESIDENCES. UNITS SHOWN ARE EXAMPLES OF UNITTYPES AND MAY NOT DEPICT ACTUAL UNITS. STATED SQUARE FOOTAGES ARE RANGES FOR A PARTICULAR UNITTYPE AND ARE MEASURED TO THE EXTERIOR BOUNDARIES OF THE FINAL DETAIL OF THE FINAL DETAIL OF THE FINAL DETAIL OF THE RESIDENCES. UNITS SHOWN ARE EXAMPLES OF UNITTYPES AND MAY NOT DEPICT ACTUAL UNITS. STATED SQUARE FOOTAGES ARE RANGES FOR A PARTICULAR UNITTYPE AND ARE MEASURED TO THE EXTERIOR BOUNDARIES OF THE FINAL DETAIL ONLY INCLUDES THE INTERIOR BOUNDARIES OF UNITTYPES AND MAY USING THE DESCRIPTION AND DEFINITION OF THE "UNIT" SET FORTH IN THE DESCRIPTION AND DEFINITION OF THE "UNIT" SET FORTH IN THE DESCRIPTION AND DEFINITION OF THE FINAL DETAIL ONLY INCLUDED STREET THE PERSON OF THE FINAL DETAIL ONLY INCLUDED STREET THE FORTH ON AND OTHER MATTERS OF DETAIL ONLY INCLUDED IN THE PROSPECTUS (WHICH GENERALLY ONLY INCLUDES THE INTERIOR DESCRIPTION AND OTHER MATTERS OF DETAIL ONLY INCLUDED TO THE EXTERIOR BOUNDARIES OF UNIT" SET FORTH IN THE DESCRIPTION AND OTHER MATTERS OF DETAIL ONLY INCLUDED THE PROSPECTUS (WHICH GENERALLY ONLY INCLUDED STREET THE PERSON OF THE FINAL DESCRIPTION AND ANY ADDITIONS OF APPLIANCES, PUMBING FIXTURES, SOFITS, FLOOR COVERINGS AND OTHER MATTERS OF DETAIL ONLY INCLUDED TO THE EXTERIOR BOUNDARIES OF UNIT TYPE AND MAY VARY WITH ACTUAL CONSTRUCTION AND ANY ADDITIONS OF APPLIANCES, PUMBING FIXTURES, SOFITS, FLOOR COVERINGS OF DETAIL ONLY INCLUDED TO THE PROSPECTUS (WHICH GENERALLY ONLY INCLUDED THE PROSPECTUS (WHICH GENERALLY ONLY INCLUDED TO THE PUMBING FIXTURES, SOFITS, FLOOR COVERINGS OF DETAIL ONLY INCLUDED TO THE PUMBING FIXTURES, SOFITS, FLOOR COVERINGS OF UNITS OF THE PUMBING FIXTURES, SOFITS, FLOOR COVERINGS, ONLY INCLUDED TO THE PUMBING

RESIDENCE

STUDO | 1 BATH

LEVEL 9

LIVING AREA: 544 S.F. | 50.54 M2





THESE DRAWINGS ARE CONCEPTUAL ONLY AND ARE FOR THE CONVENIENCE OF REFERENCE. THEY SHOULD NOT BE RELIED UPON AS REPRESENTATIONS, EXPRESS OR IMPLIED, OF THE FINAL DETAIL OF THE FINAL DETAI NOTICE. THE FOREGOING MATTERS ARE FURTHER ADDRESSED IN THE PURCHASE AGREEMENT AND ANY ADDENDA THERETO AND THE CONDOMINIUM DOCUMENTS.

RESIDENCE


RESIDENCE

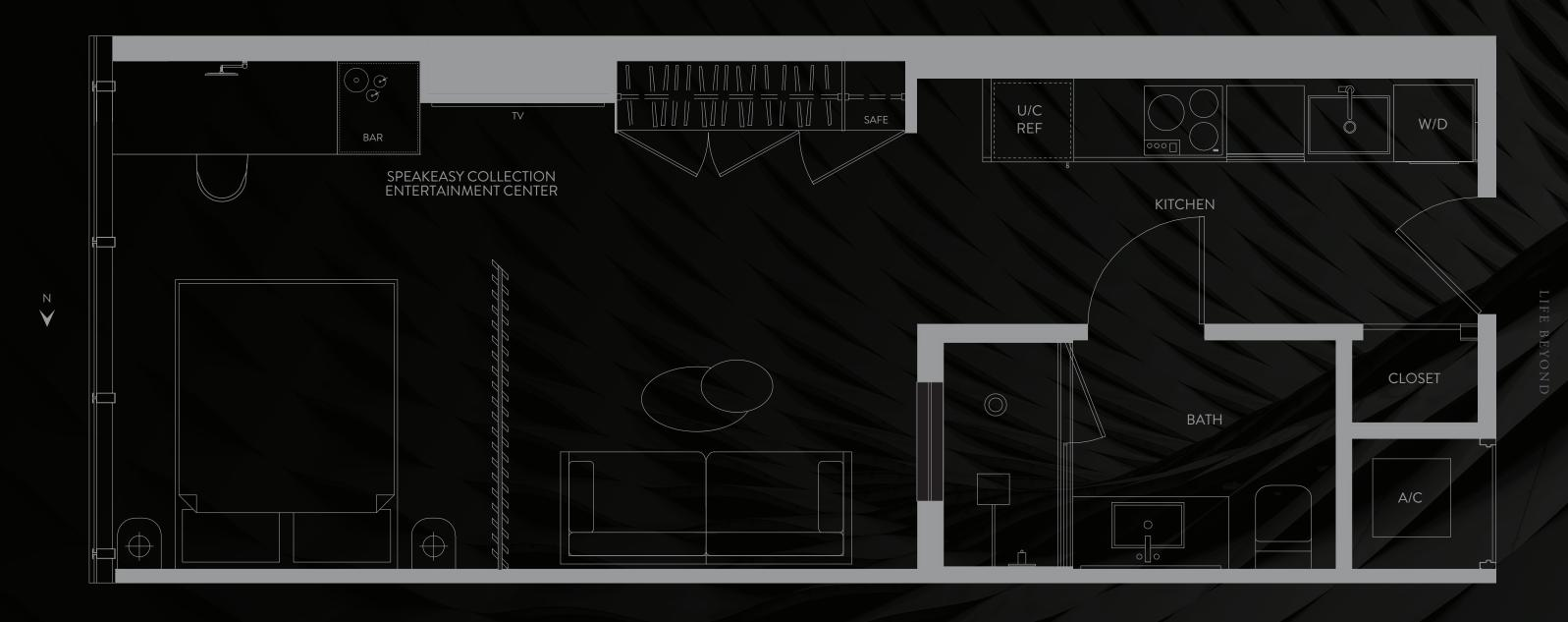
10

STUDO | 1 BATH

LEVEL 9

LIVING AREA: 544 S.F. | 50.54 M2






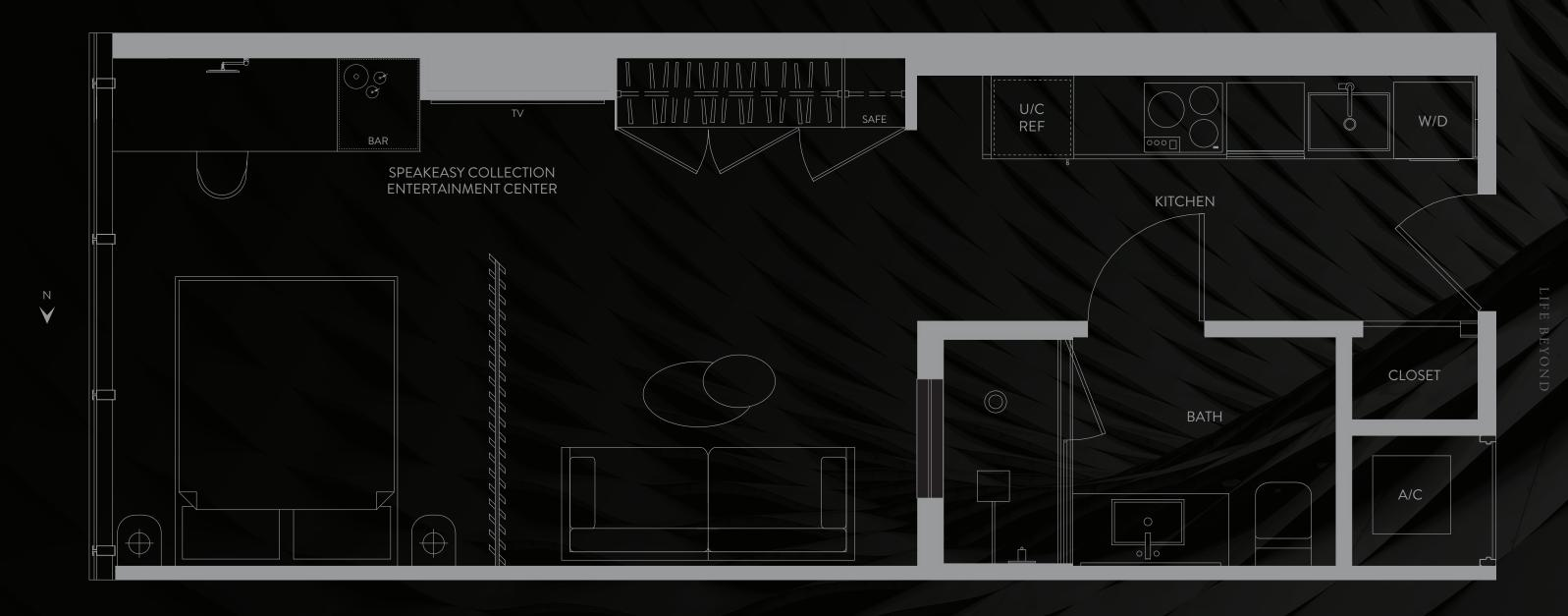
THESE DRAWINGS ARE CONCEPTUAL ONLY AND ARE FOR THE CONVENIENCE OF REFERENCE. THEY SHOULD NOT BE RELIED UPON AS REPRESENTATIONS, EXPRESS OR IMPLIED, OF THE FINAL DETAIL ONLY AND ARE FOR PARTICULAR UNITTYPE AND ARE MEASURED TO THE EXTERIOR BOUNDARIES OF THE EXTERIOR BOUNDARIES OF THE EXTERIOR WALLS AND THE CENTERLINE OF INTERIOR DEMISING WALLS ARE LARGER THAN THE AREA THAT WOULD BE DETERMINED BY USING THE DESCRIPTION AND DEFINITION OF THE "UNIT" SET FORTH IN THE DECLARATION AND/OR THE PROSPECTUS (WHICH GENERALLY ONLY INCLUDES THE INTERIOR AIRSPACE BETWEEN THE PERIMETER WALLS AND EXCLUDES INTERIOR STRUCTURAL COMPONENTS). THE AREA OF THE UNIT AS DEFINED IN THE DECLARATION AND/OR THE PROSPECTUS IS LESS THAN THE SQUARE FOOTAGE REFLECTED HERE. DEPICTIONS OF APPLIANCES, PLUMBING FIXTURES, SOFFITS, FLOOR COVERINGS AND OTHER MATTERS OF DETAIL ARE CONCEPTUAL ONLY AND ARE NOT NECESSARILY INCLUDED IN EACH UNIT. CONSULT YOUR PURCHASE AGREEMENT AND ANY ADDENDA THERETO FOR THE ITEMS INCLUDED WITH THE UNIT. DIMENSIONS AND SQUARE FOOTAGE ARE APPROXIMATE, WILL VARY WITH SPECIFIC UNIT TYPE AND MAY VARY WITH ACTUAL CONSTRUCTION. ADDITIONALLY, MEASUREMENTS OF ROOMS SET FORTH ON ANY FLOOR PLAN ARE NOMINAL AND GENERALLY TAKEN AT THE GREATEST POINTS OF EACH GIVEN ROOM (AS IF THE ROOM WERE A PERFECT RECTANGLE), WITHOUT REGARD FOR ANY CUTOUTS. UNIT ORIENTATION AND WINDOWS (INCLUDING NUMBER, SIZE, ORIENTATION AND AWNINGS), BALCONY/LANAIS (INCLUDING CONFIGURATION, SIZE AND RAILING/BALUSTRADE), STRUCTURE AND MECHANICAL CHASES MAY VARY. THE DEVELOPER EXPRESSLY RESERVES THE RIGHT TO MAKE MODIFICATIONS, REVISIONS AND CHANGES IT DEEMS DESIRABLE IN ITS SOLE AND ABSOLUTE DISCRETION AND WITHOUT NOTICE. THE FOREGOING MATTERS ARE FURTHER ADDRESSED IN THE PURCHASE AGREEMENT AND ANY ADDRESSED IN THE CONDOMINIUM DOCUMENTS.

STUDO | 1 BATH

LEVEL 9

LIVING AREA: 511 S.F. | 46.54 M2





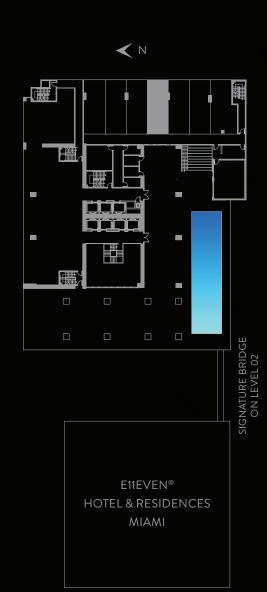
THESE DRAWINGS ARE CONCEPTUAL ONLY AND ARE FOR THE CONVENIENCE OF REFERENCE. THEY SHOULD NOT BE RELIED UPON AS REPRESENTATIONS, EXPRESS OR IMPLIED, OF THE FINAL DETAIL ONLY AND ARE FOR PARTICULAR UNITTYPE AND ARE MEASURED TO THE EXTERIOR BOUNDARIES OF THE EXTERIOR BOUNDARIES OF THE EXTERIOR WALLS AND THE CENTERLINE OF INTERIOR DEMISING WALLS ARE LARGER THAN THE AREA THAT WOULD BE DETERMINED BY USING THE DESCRIPTION AND DEFINITION OF THE "UNIT" SET FORTH IN THE DECLARATION AND/OR THE PROSPECTUS (WHICH GENERALLY ONLY INCLUDES THE INTERIOR AIRSPACE BETWEEN THE PERIMETER WALLS AND EXCLUDES INTERIOR STRUCTURAL COMPONENTS). THE AREA OF THE UNIT AS DEFINED IN THE DECLARATION AND/OR THE PROSPECTUS IS LESS THAN THE SQUARE FOOTAGE REFLECTED HERE. DEPICTIONS OF APPLIANCES, PLUMBING FIXTURES, SOFFITS, FLOOR COVERINGS AND OTHER MATTERS OF DETAIL ARE CONCEPTUAL ONLY AND ARE NOT NECESSARILY INCLUDED IN EACH UNIT. CONSULT YOUR PURCHASE AGREEMENT AND ANY ADDENDA THERETO FOR THE ITEMS INCLUDED WITH THE UNIT. DIMENSIONS AND SQUARE FOOTAGE ARE APPROXIMATE, WILL VARY WITH SPECIFIC UNIT TYPE AND MAY VARY WITH ACTUAL CONSTRUCTION. ADDITIONALLY, MEASUREMENTS OF ROOMS SET FORTH ON ANY FLOOR PLAN ARE NOMINAL AND GENERALLY TAKEN AT THE GREATEST POINTS OF EACH GIVEN ROOM (AS IF THE ROOM WERE A PERFECT RECTANGLE), WITHOUT REGARD FOR ANY CUTOUTS. UNIT ORIENTATION AND WINDOWS (INCLUDING NUMBER, SIZE, ORIENTATION AND AWNINGS), BALCONY/LANAIS (INCLUDING CONFIGURATION, SIZE AND RAILING/BALUSTRADE), STRUCTURE AND MECHANICAL CHASES MAY VARY. THE DEVELOPER EXPRESSLY RESERVES THE RIGHT TO MAKE MODIFICATIONS, REVISIONS AND CHANGES IT DEEMS DESIRABLE IN ITS SOLE AND ABSOLUTE DISCRETION AND WITHOUT NOTICE. THE FOREGOING MATTERS ARE FURTHER ADDRESSED IN THE PURCHASE AGREEMENT AND ANY ADDRESSED IN THE CONDOMINIUM DOCUMENTS.

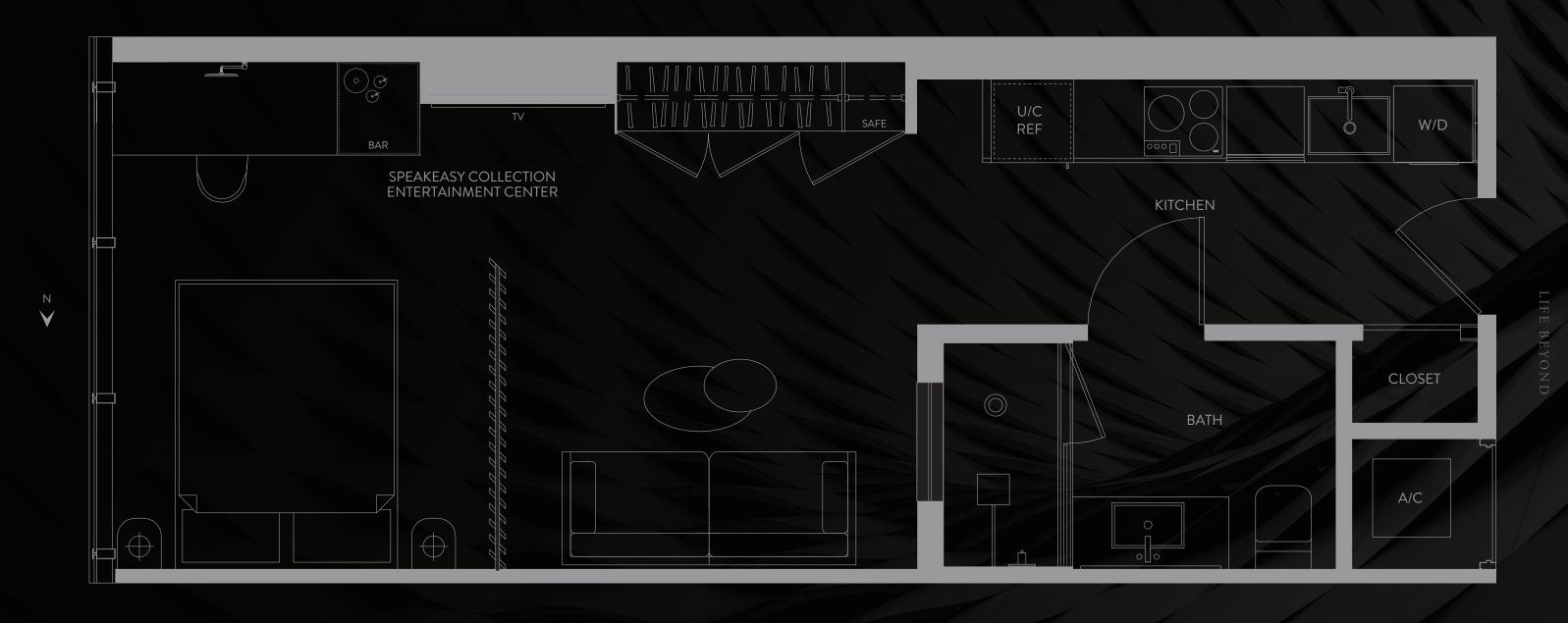
RESIDENCE

STUDO | 1 BATH

LEVEL 9

LIVING AREA: 501 S.F. | 46.54 M2






THESE DRAWINGS ARE CONCEPTUAL ONLY AND ARE FOR THE CONVENIENCE OF REFERENCE. THEY SHOULD NOT BE RELIED UPON AS REPRESENTATIONS, EXPRESS OR IMPLIED, OF THE FINAL DETAIL OF THE RESIDENCES. UNITS SHOWN ARE EXAMPLES OF UNITTYPES AND MAY NOT DEPICT ACTUAL UNITS. STATED SQUARE FOOTAGES ARE RANGES FOR A PARTICULAR UNITTYPE AND ARE MEASURED TO THE EXTERIOR BOUNDARIES OF THE FINAL DETAIL OF THE EXTERIOR BOUNDARIES OF THE EXTERIOR BOUNDARIES OF THE EXTERIOR WALLS AND THE CENTERLINE OF INTERIOR DEMISSING WALLS ARE LARGER THAN THE AREA THAT WOULD BE DETERMINED BY USING THE DESCRIPTION AND DEFINITION OF THE "UNIT" SET FORTH IN THE DECLARATION AND/OR THE PROSPECTUS IS LESS THAN THE SQUARE FOOTAGE REFLECTED HERE. DEPICTIONS OF APPLIANCES, PLUMBING FIXTURES, EQUIPMENT, COUNTERS, SOFFITS, FLOOR COVERINGS AND OTHER MATTERS OF DETAIL ARE CONCEPTUAL ONLY AND ARE NOT NECESSARILY INCLUDED IN EACH UNIT. CONSULT YOUR PURCHASE AGREEMENT AND ANY ADDENDA THERETO FOR THE ITEMS INCLUDED WITH THE UNIT. DIMENSIONS AND SQUARE FOOTAGE ARE APPROXIMATE, WITH OPERATE AGREEMENT ON ANY VARY WITH ACTUAL CONSTRUCTION. ADDITIONALLY, MEASUREMENTS OF ROOMS SET FORTH ON ANY FLOOR PLAN ARE NOMINALAND GENERALLY TAKEN AT THE GREATEST POINTS OF EACH GIVEN ROOM (AS IF THE ROOM WERE A PERFECT RECTANGLE, WITHOUT REGARD FOR ANY CUTOUTS. UNIT ORIENTATION AND WINDOWS (INCLUDING NUMBER, SIZE, ORIENTATION AND AWNINGS), BALCONY/LANAIS (INCLUDING CONFIGURATION, SIZE AND RAILING/BALUSTRADE), STRUCTURE AND MECHANICAL CHASES MAY VARY. THE DEVELOPER EXPRESSLY RESERVES THE RIGHT TO MAKE MODIFICATIONS, REVISIONS AND CHANGES IT DEEMS DESIRABLE IN ITS SOLE AND ABSOLUTE DISCRETION AND WITHOUT NOTICE. THE FOREGOING MATTERS ARE FURTHER ADDRESSED IN THE PURCHASE AGREEMENT AND ANY ADDENDA THERETO AND THE CONDOMINIUM DOCUMENTS.

RESIDENCE

STUDO | 1 BATH

LEVEL 9

LIVING AREA: 501 S.F. | 46.54 M2



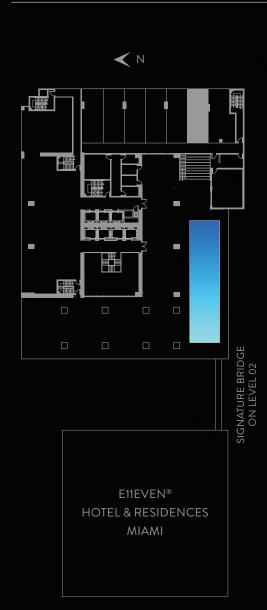


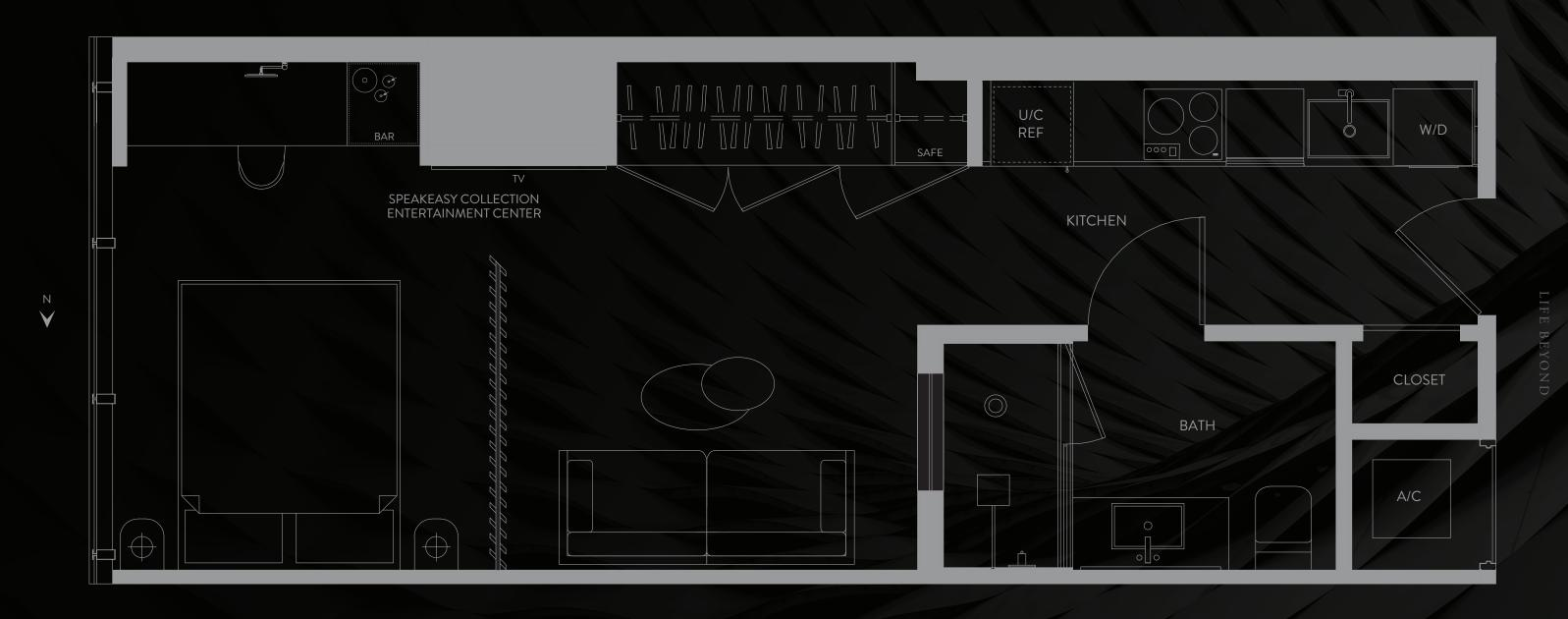
THESE DRAWINGS ARE CONCEPTUAL ONLY AND ARE FOR THE CONVENIENCE OF REFERENCE. THEY SHOULD NOT BE RELIED UPON AS REPRESENTATIONS, EXPRESS OR IMPLIED, OF THE FINAL DETAIL OF THE RESIDENCES. UNITS SHOWN ARE EXAMPLES OF UNITTYPES AND MAY NOT DEPICT ACTUAL UNITS. STATED SQUARE FOOTAGES ARE RANGES FOR A PARTICULAR UNITTYPE AND ARE MEASURED TO THE EXTERIOR BOUNDARIES OF THE FINAL DETAIL OF THE FINAL DETAIL OF THE FINAL DETAIL OF THE RESIDENCES. UNITS SHOWN ARE EXAMPLES OF UNITTYPES AND MAY NOT DEPICT ACTUAL UNITS. STATED SQUARE FOOTAGES ARE RANGES FOR A PARTICULAR UNITTYPE AND ARE MEASURED TO THE EXTERIOR BOUNDARIES OF THE FINAL DETAIL ONLY INCLUDES THE INTERIOR BOUNDARIES OF UNITTYPES AND MAY USING THE DESCRIPTION AND DEFINITION OF THE "UNIT" SET FORTH IN THE DESCRIPTION AND DEFINITION OF THE "UNIT" SET FORTH IN THE DESCRIPTION AND DEFINITION OF THE FINAL DETAIL ONLY INCLUDED STREET THE PERSON OF THE FINAL DETAIL ONLY INCLUDED STREET THE FORTH ON AND OTHER MATTERS OF DETAIL ONLY INCLUDED IN THE PROSPECTUS (WHICH GENERALLY ONLY INCLUDES THE INTERIOR DESCRIPTION AND OTHER MATTERS OF DETAIL ONLY INCLUDED TO THE EXTERIOR BOUNDARIES OF UNIT" SET FORTH IN THE DESCRIPTION AND OTHER MATTERS OF DETAIL ONLY INCLUDED THE PROSPECTUS (WHICH GENERALLY ONLY INCLUDED STREET THE PERSON OF THE FINAL DESCRIPTION AND ANY ADDITIONS OF APPLIANCES, PUMBING FIXTURES, SOFITS, FLOOR COVERINGS AND OTHER MATTERS OF DETAIL ONLY INCLUDED TO THE EXTERIOR BOUNDARIES OF UNIT TYPE AND MAY VARY WITH ACTUAL CONSTRUCTION AND ANY ADDITIONS OF APPLIANCES, PUMBING FIXTURES, SOFITS, FLOOR COVERINGS OF DETAIL ONLY INCLUDED TO THE PROSPECTUS (WHICH GENERALLY ONLY INCLUDED THE PROSPECTUS (WHICH GENERALLY ONLY INCLUDED TO THE PUMBING FIXTURES, SOFITS, FLOOR COVERINGS OF DETAIL ONLY INCLUDED TO THE PUMBING FIXTURES, SOFITS, FLOOR COVERINGS OF UNITS OF THE PUMBING FIXTURES, SOFITS, FLOOR COVERINGS, ONLY INCLUDED TO THE PUMBING

STUDO | 1 BATH

LEVEL 9

LIVING AREA: 501 S.F. | 46.54 M2





THESE DRAWINGS ARE CONCEPTUAL ONLY AND ARE FOR THE CONVENIENCE OF REFERENCE. THEY SHOULD NOT BE RELIED UPON AS REPRESENTATIONS, EXPRESS OR IMPLIED, OF THE FINAL DETAIL OF THE RESIDENCES. UNITS SHOWN ARE EXAMPLES OF UNITTYPES AND MAY NOT DEPICT ACTUAL UNITS. STATED SQUARE FOOTAGES ARE RANGES FOR A PARTICULAR UNITTYPE AND ARE MEASURED TO THE EXTERIOR BOUNDARIES OF THE FINAL DETAIL OF THE EXTERIOR BOUNDARIES OF THE EXTERIOR BOUNDARIES OF THE EXTERIOR WALLS AND THE CENTERLINE OF INTERIOR DEMISSING WALLS ARE LARGER THAN THE AREA THAT WOULD BE DETERMINED BY USING THE DESCRIPTION AND DEFINITION OF THE "UNIT" SET FORTH IN THE DECLARATION AND/OR THE PROSPECTUS IS LESS THAN THE SQUARE FOOTAGE REFLECTED HERE. DEPICTIONS OF APPLIANCES, PLUMBING FIXTURES, EQUIPMENT, COUNTERS, SOFFITS, FLOOR COVERINGS AND OTHER MATTERS OF DETAIL ARE CONCEPTUAL ONLY AND ARE NOT NECESSARILY INCLUDED IN EACH UNIT. CONSULT YOUR PURCHASE AGREEMENT AND ANY ADDENDA THERETO FOR THE ITEMS INCLUDED WITH THE UNIT. DIMENSIONS AND SQUARE FOOTAGE ARE APPROXIMATE, WITH OPERATE AGREEMENT ON ANY VARY WITH ACTUAL CONSTRUCTION. ADDITIONALLY, MEASUREMENTS OF ROOMS SET FORTH ON ANY FLOOR PLAN ARE NOMINALAND GENERALLY TAKEN AT THE GREATEST POINTS OF EACH GIVEN ROOM (AS IF THE ROOM WERE A PERFECT RECTANGLE, WITHOUT REGARD FOR ANY CUTOUTS. UNIT ORIENTATION AND WINDOWS (INCLUDING NUMBER, SIZE, ORIENTATION AND AWNINGS), BALCONY/LANAIS (INCLUDING CONFIGURATION, SIZE AND RAILING/BALUSTRADE), STRUCTURE AND MECHANICAL CHASES MAY VARY. THE DEVELOPER EXPRESSLY RESERVES THE RIGHT TO MAKE MODIFICATIONS, REVISIONS AND CHANGES IT DEEMS DESIRABLE IN ITS SOLE AND ABSOLUTE DISCRETION AND WITHOUT NOTICE. THE FOREGOING MATTERS ARE FURTHER ADDRESSED IN THE PURCHASE AGREEMENT AND ANY ADDENDA THERETO AND THE CONDOMINIUM DOCUMENTS.

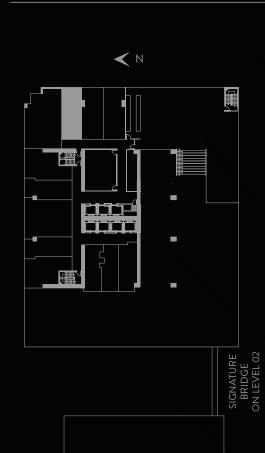
LEVEL 10

EYOND

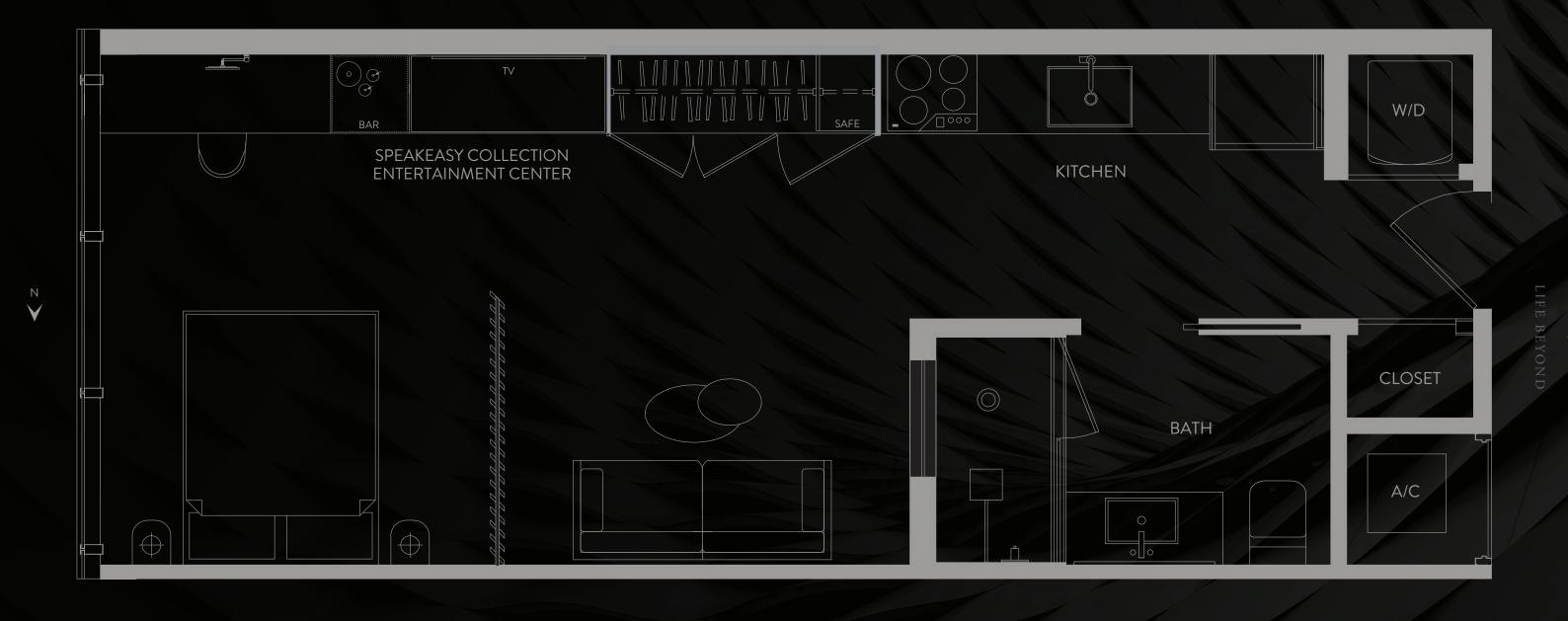
STUDO | 1 BATH

LEVEL 10

LIVING AREA: 501 S.F. | 46.54 M2



HOTEL & RESIDENCES
MIAMI



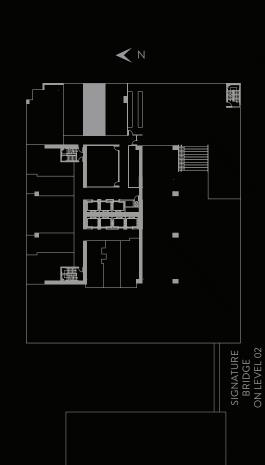
THESE DRAWINGS ARE CONCEPTUAL ONLY AND ARE FOR THE CONVENIENCE OF REFERENCE. THEY SHOULD NOT BE RELIED UPON AS REPRESENTATIONS, EXPRESS OR IMPLIED, OF THE FINAL DETAIL ONLY AND ARE FOR PARTICULAR UNITTYPE AND ARE MEASURED TO THE EXTERIOR BOUNDARIES OF THE EXTERIOR BOUNDARIES OF THE EXTERIOR WALLS AND THE CENTERLINE OF INTERIOR DEMISING WALLS ARE LARGER THAN THE AREA THAT WOULD BE DETERMINED BY USING THE DESCRIPTION AND DEFINITION OF THE "UNIT" SET FORTH IN THE DECLARATION AND/OR THE PROSPECTUS (WHICH GENERALLY ONLY INCLUDES THE INTERIOR AIRSPACE BETWEEN THE PERIMETER WALLS AND EXCLUDES INTERIOR STRUCTURAL COMPONENTS). THE AREA OF THE UNIT AS DEFINED IN THE DECLARATION AND/OR THE PROSPECTUS IS LESS THAN THE SQUARE FOOTAGE REFLECTED HERE. DEPICTIONS OF APPLIANCES, PLUMBING FIXTURES, SOFFITS, FLOOR COVERINGS AND OTHER MATTERS OF DETAIL ARE CONCEPTUAL ONLY AND ARE NOT NECESSARILY INCLUDED IN EACH UNIT. CONSULT YOUR PURCHASE AGREEMENT AND ANY ADDENDA THERETO FOR THE ITEMS INCLUDED WITH THE UNIT. DIMENSIONS AND SQUARE FOOTAGE ARE APPROXIMATE, WILL VARY WITH SPECIFIC UNIT TYPE AND MAY VARY WITH ACTUAL CONSTRUCTION. ADDITIONALLY, MEASUREMENTS OF ROOMS SET FORTH ON ANY FLOOR PLAN ARE NOMINAL AND GENERALLY TAKEN AT THE GREATEST POINTS OF EACH GIVEN ROOM (AS IF THE ROOM WERE A PERFECT RECTANGLE), WITHOUT REGARD FOR ANY CUTOUTS. UNIT ORIENTATION AND WINDOWS (INCLUDING NUMBER, SIZE, ORIENTATION AND AWNINGS), BALCONY/LANAIS (INCLUDING CONFIGURATION, SIZE AND RAILING/BALUSTRADE), STRUCTURE AND MECHANICAL CHASES MAY VARY. THE DEVELOPER EXPRESSLY RESERVES THE RIGHT TO MAKE MODIFICATIONS, REVISIONS AND CHANGES IT DEEMS DESIRABLE IN ITS SOLE AND ABSOLUTE DISCRETION AND WITHOUT NOTICE. THE FOREGOING MATTERS ARE FURTHER ADDRESSED IN THE PURCHASE AGREEMENT AND ANY ADDRESSED IN THE CONDOMINIUM DOCUMENTS.

08

STUDO | 1 BATH

LEVEL 10

LIVING AREA: 535 S.F. | 49.70 M2



HOTEL & RESIDENCES
MIAMI

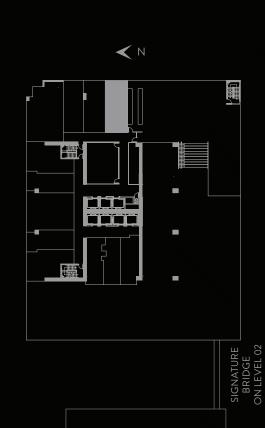


THESE DRAWINGS ARE CONCEPTUAL ONLY AND ARE FOR THE CONVENIENCE OF REFERENCE. THEY SHOULD NOT BE RELIED UPON AS REPRESENTATIONS, EXPRESS OR IMPLIED, OF THE FINAL DETAIL OF THE RESIDENCES. UNITS SHOWN ARE EXAMPLES OF UNITTYPES AND MAY NOT DEPICT ACTUAL UNITS. STATED SQUARE FOOTAGES ARE RANGES FOR A PARTICULAR UNITTYPE AND ARE MEASURED TO THE EXTERIOR BOUNDARIES OF THE FINAL DETAIL OF THE FINAL DETAIL OF THE FINAL DETAIL OF THE RESIDENCES. UNITS SHOWN ARE EXAMPLES OF UNITTYPES AND MAY NOT DEPICT ACTUAL UNITS. STATED SQUARE FOOTAGES ARE RANGES FOR A PARTICULAR UNITTYPE AND ARE MEASURED TO THE EXTERIOR BOUNDARIES OF THE FINAL DETAIL ONLY INCLUDES THE INTERIOR BOUNDARIES OF UNITTYPES AND MAY USING THE DESCRIPTION AND DEFINITION OF THE "UNIT" SET FORTH IN THE DESCRIPTION AND DEFINITION OF THE "UNIT" SET FORTH IN THE DESCRIPTION AND DEFINITION OF THE FINAL DETAIL ONLY INCLUDED STREET THE PERSON OF THE FINAL DETAIL ONLY INCLUDED STREET THE FORTH ON AND OTHER MATTERS OF DETAIL ONLY INCLUDED IN THE PROSPECTUS (WHICH GENERALLY ONLY INCLUDES THE INTERIOR DESCRIPTION AND OTHER MATTERS OF DETAIL ONLY INCLUDED TO THE EXTERIOR BOUNDARIES OF UNIT" SET FORTH IN THE DESCRIPTION AND OTHER MATTERS OF DETAIL ONLY INCLUDED THE PROSPECTUS (WHICH GENERALLY ONLY INCLUDED STREET THE PERSON OF THE FINAL DESCRIPTION AND ANY ADDITIONS OF APPLIANCES, PUMBING FIXTURES, SOFITS, FLOOR COVERINGS AND OTHER MATTERS OF DETAIL ONLY INCLUDED TO THE EXTERIOR BOUNDARIES OF UNIT TYPE AND MAY VARY WITH ACTUAL CONSTRUCTION AND ANY ADDITIONS OF APPLIANCES, PUMBING FIXTURES, SOFITS, FLOOR COVERINGS OF DETAIL ONLY INCLUDED TO THE PROSPECTUS (WHICH GENERALLY ONLY INCLUDED THE PROSPECTUS (WHICH GENERALLY ONLY INCLUDED TO THE PUMBING FIXTURES, SOFITS, FLOOR COVERINGS OF DETAIL ONLY INCLUDED TO THE PUMBING FIXTURES, SOFITS, FLOOR COVERINGS OF UNITS OF THE PUMBING FIXTURES, SOFITS, FLOOR COVERINGS, ONLY INCLUDED TO THE PUMBING

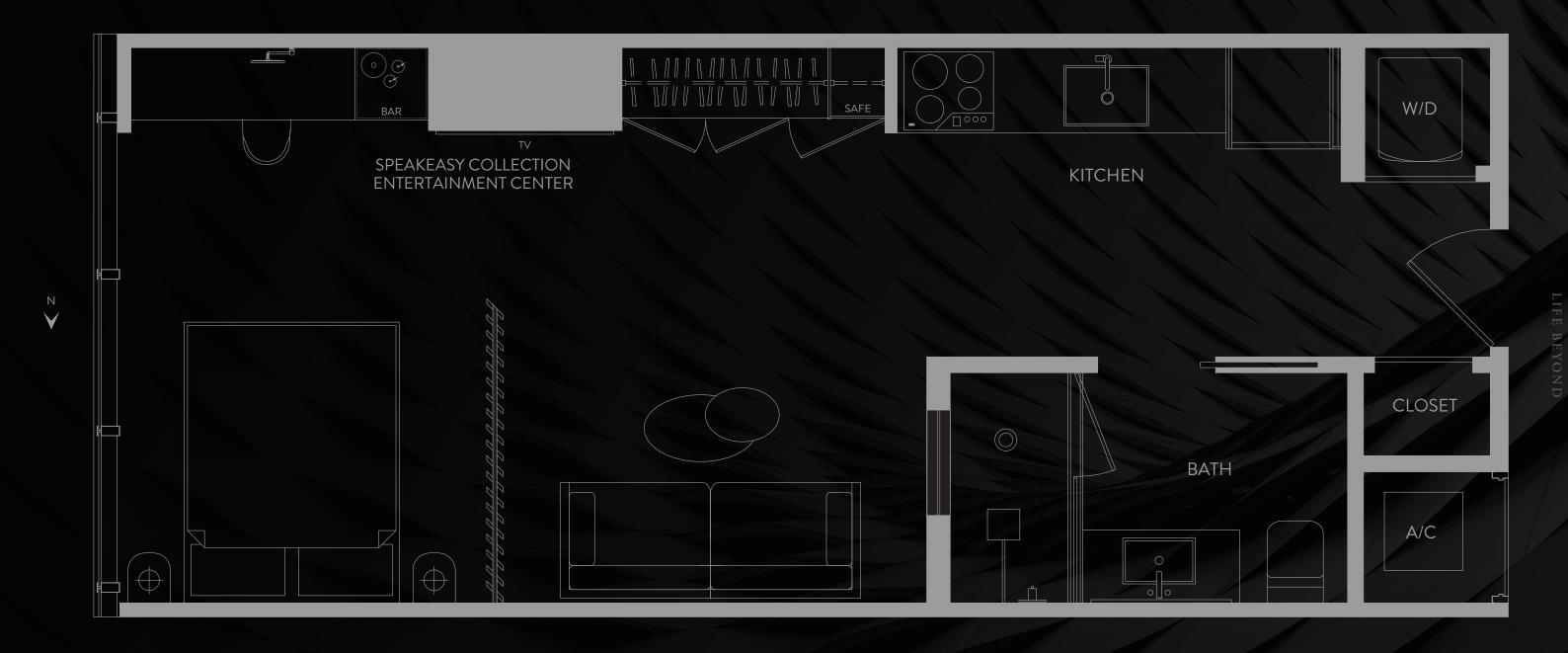
STUDO | 1 BATH

LEVEL 10

LIVING AREA: 546 S.F. | 50.73 M2



HOTEL & RESIDENCES
MIAMI



THESE DRAWINGS ARE CONCEPTUAL ONLY AND ARE FOR THE CONVENIENCE OF REFERENCE. THEY SHOULD NOT BE RELIED UPON AS REPRESENTATIONS, EXPRESS OR IMPLIED, OF THE FINAL DETAIL OF THE RESIDENCES. UNITS SHOWN ARE EXAMPLES OF UNITTYPES AND MAY NOT DEPICT ACTUAL UNITS. STATED SQUARE FOOTAGES ARE RANGES FOR A PARTICULAR UNITTYPE AND ARE MEASURED TO THE EXTERIOR BOUNDARIES OF THE FINAL DETAIL OF THE FINAL DETAIL OF THE FINAL DETAIL OF THE RESIDENCES. UNITS SHOWN ARE EXAMPLES OF UNITTYPES AND MAY NOT DEPICT ACTUAL UNITS. STATED SQUARE FOOTAGES ARE RANGES FOR A PARTICULAR UNITTYPE AND ARE MEASURED TO THE EXTERIOR BOUNDARIES OF THE FINAL DETAIL ONLY INCLUDES THE INTERIOR BOUNDARIES OF UNITTYPES AND MAY USING THE DESCRIPTION AND DEFINITION OF THE "UNIT" SET FORTH IN THE DESCRIPTION AND DEFINITION OF THE "UNIT" SET FORTH IN THE DESCRIPTION AND DEFINITION OF THE FINAL DETAIL ONLY INCLUDED STREET THE PERSON OF THE FINAL DETAIL ONLY INCLUDED STREET THE FORTH ON AND OTHER MATTERS OF DETAIL ONLY INCLUDED IN THE PROSPECTUS (WHICH GENERALLY ONLY INCLUDES THE INTERIOR DESCRIPTION AND OTHER MATTERS OF DETAIL ONLY INCLUDED TO THE EXTERIOR BOUNDARIES OF UNIT" SET FORTH IN THE DESCRIPTION AND OTHER MATTERS OF DETAIL ONLY INCLUDED THE PROSPECTUS (WHICH GENERALLY ONLY INCLUDED STREET THE PERSON OF THE FINAL DESCRIPTION AND ANY ADDITIONS OF APPLIANCES, PUMBING FIXTURES, SOFITS, FLOOR COVERINGS AND OTHER MATTERS OF DETAIL ONLY INCLUDED TO THE EXTERIOR BOUNDARIES OF UNIT TYPE AND MAY VARY WITH ACTUAL CONSTRUCTION AND ANY ADDITIONS OF APPLIANCES, PUMBING FIXTURES, SOFITS, FLOOR COVERINGS OF DETAIL ONLY INCLUDED TO THE PROSPECTUS (WHICH GENERALLY ONLY INCLUDED THE PROSPECTUS (WHICH GENERALLY ONLY INCLUDED TO THE PUMBING FIXTURES, SOFITS, FLOOR COVERINGS OF DETAIL ONLY INCLUDED TO THE PUMBING FIXTURES, SOFITS, FLOOR COVERINGS OF UNITS OF THE PUMBING FIXTURES, SOFITS, FLOOR COVERINGS, ONLY INCLUDED TO THE PUMBING